Agency Budget Request FISCAL YEAR 2020–2021



Transportation and Development

273 — Administration

Signature Page	1
Operational Plan	3
Budget Request Overview	45
Agency Summary Statement	
Program Summary Statement	54
Source of Funding Summary	
Source of Funding Detail Interagency Transfers Fees & Self-Generated Statutory Dedications	
Expenditures by Means of Financing Existing Operating Budget Total Request	78
Revenue Collections/Income Interagency Transfers Fees & Self-Generated Statutory Dedications Justification of Differences	
Schedule of Requested Expenditures	86
Continuation Budget Adjustments	91
Agency Summary Statement	
Continuation Budget Adjustments - Summarized	95
Program Summary Statement	

2732 - Office of Management and Finance	
Continuation Budget Adjustments - by Program	
Form 471 — Non-recurr Carryforwards	
Form 500 — Standard Inflation 2.11%	
Form 643 — DOTD Inflation Reversal	
Form 529 — Agency 273 Market Rate Adjustment	116
Form 583 — Agency 273 CPG Adjustment	119
Technical and Other Adjustments	121
Agency Summary Statement	122
Total Agency	
Program Breakout	123
Program Summary Statement	124
2731 - Office of the Secretary	124
2732 - Office of Management and Finance	125
Technical and Other Adjustments	
Form 641 — Agy 273-Transfer 2 T.O from 276-Operations to 273-Secretary	
New or Expanded Requests	129
Agency Summary Statement	
Total Agency	
5 ,	
Program Summary Statement	
2731 - Office of the Secretary	
2732 - Office of Management and Finance	134
Total Request Summary	137
Agency Summary Statement	138
Total Agency	
Program Summary Statement	
g ,	
2731 - Office of the Secretary	
2732 - Office of Management and Finance	144
Addenda	147

Signature Page

BUDGET REQUEST

Fiscal Year Ending June 30, 2021

PHYSICAL ADDRESS: 1201 Capitol Access Road

NAME OF DEPARTMENT / AGENCY: TRANSPORTATION & DEVELOPMENT

BUDGET UNIT: 273	Baton Rouge, LA
SCHEDULE NUMBER: 07	ZIP CODE:
TELEPHONE NUMBER: (225) 379-1200	WEB ADDRESS: WWW.DOTD.LOUISIANA.GOV
WE HEREBY CERTIFY THAT THE STATEMENTS AND FIGURE TO THE BEST OF OUR KNOWLEDGE.	ES ON THE ACCOMPANYING FORMS ARE TRUE AND CORRECT
HEAD OF DEPARTMENT:	HEAD OF BUDGET UNIT: Mularal Hayuth
PRINTED NAME/TITLE: Shawn D. Wilson, Ph.D., Secretary	PRINTED NAME/TITLE: Barbara C. Aguillard, Budget Director
DATE: November 1, 2019	DATE: November 1, 2019
EMAIL ADDRESS: <u>Shawn.Wilson@la.gov</u>	EMAIL ADDRESS: <u>Barbara.Aguillard@la.gov</u>
PROGRAM CONTACT PERSON: Barry D. Keeling TITLE: Undersecretary	FINANCIAL CONTACT PERSON: <u>Lesha Woods</u> TITLE: Financial Services Administrator
TELEPHONE NUMBER: (225) 379-1270	,,,,,,,,,,,,,,,,,,,,,,,,,,,,,,,,,,,,,,,
EMAIL ADDRESS: Barry.Keeling@la.gov	TELEPHONE NUMBER: (225) 379-1616 EMAIL ADDRESS: Lesha.Woods@la.gov

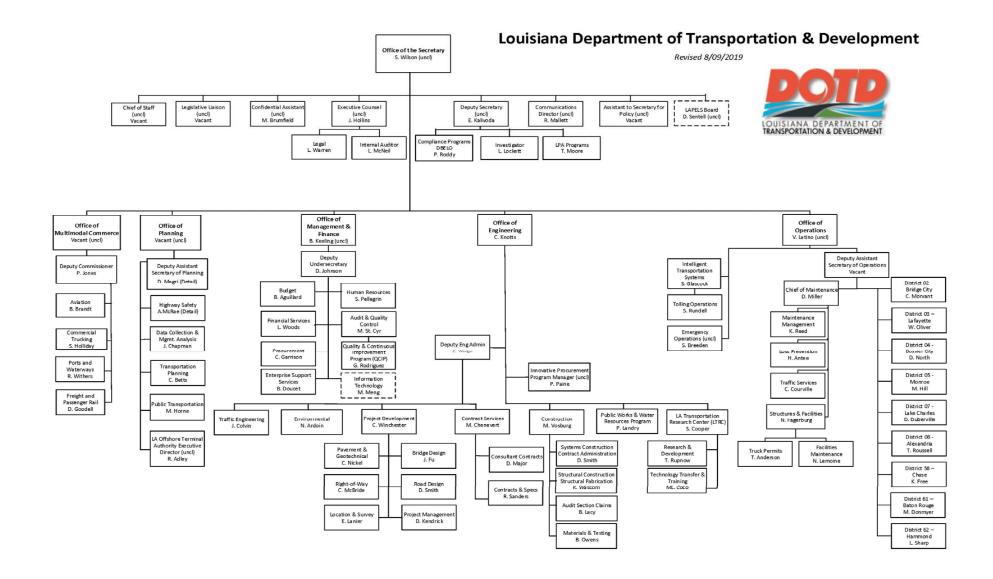
Operational Plan

DEPARTMENT ID: 07 - Department of Transportation and Development AGENCY ID: 07-273 - Administration 07-276 - Engineering and Operations

> OPERATIONAL PLAN FY 2020-2021

10/21/2019 - 8:31 AM FY21_Operational_Plan_Form - OP Cover Sheet

07A-273 - Administration - 4 - Operational Plan - 2020-2021



07A–273 - Administration - 5 - Operational Plan - 2020–2021

OPERATIONAL PLAN FORM DEPARTMENT DESCRIPTION

DEPARTMENT NUMBER AND NAME: 07 - Department of Transportation and Development

DEPARTMENT MISSION: Innovatively develop and sustain safe and reliable infrastructure comprising highways, multimodal transportation assets, micro-mobility systems, and
public works.
DEPARTMENT GOAL(S):
Provide Quality Customer Service
Enhance Public Confidence
Deliver Critical Infrastructure Improvements
Operate a Safe and Efficient Infrastructure System
Operate a state and Emilianticular System

10/21/2019 - 8:31 AM 3 of 40 FY21_Operational__Plan__Form - Dept. Description

AGENCY MISSION: To provide leadership, direction, and accountability for all DOTD programs in support of its mission.

AGENCY GOAL(S):

Provide Quality Customer Service Enhance Public Confidence Deliver Critical Infrastructure Improvements Operate a Safe and Efficient Infrastructure System

STATEMENT OF AGENCY STRATEGIES FOR DEVELOPMENT AND IMPLEMENTATION OF HUMAN RESOURCE POLICIES THAT ARE HELPFUL AND BENEFICIAL TO WOMEN AND FAMILIES:

DOTD is committed to maintaining human resources policies that are beneficial to families which include flexible work schedules, telecommuting, maintaining affirmative action goals for all segments of society, special leave for higher education endeavors, and tuition reimbursement for college courses.

10/21/2019 - 8:31 AM 4 of 40 FY21_Operational_ Plan_ Form - Agency Description 07-273

OPERATIONAL PLAN FORM PROGRAM DESCRIPTION

PROGRAM NAME: 273 - 1000: Secretary's Office

PROGRAM AUTHORIZATION: § La. R.S. 36:503

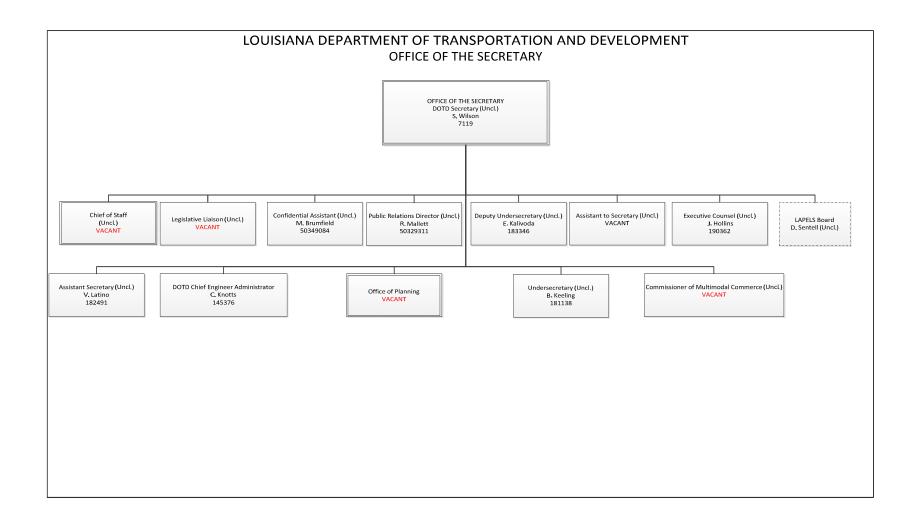
PROGRAM MISSION: To provide leadership, direction, and accountability for all DOTD programs in support of its mission.

PROGRAM GOAL(S):

Provide administrative direction and leadership, which will ensure that subordinate DOTD programs are managed to provide the optimum benefits and services to the public within the constraints of available funding and applicable regulations, and perform all operational functions with safety as a priority.

PROGRAM ACTIVITY: Support Services

PROGRAM ACTIVITY: Administration



AGENCY ID: 273 - Administration PROGRAM ID: 1000 - Office of the Secretary PROGRAM ACTIVITY: Support Services

1. K To sustain administrative expenses at five percent or less of total annual expenditures.

Children's Budget Link:

Human Resource Policies Beneficial to Women and Families Link:

Other Links (TANF, Tobacco Settlement, Workforce Development Commission, or Other):

Explanatory Note:

					PERFORMANCE IN	IDICATOR VALUES			
	L				PERFORMANCE		PERFORMANCE	PERFORMANCE	PERFORMANCE
	E		YEAREND	ACTUAL	STANDARD	EXISTING	AT	AT EXECUTIVE	STANDARD AS
LaPAS	V		PERFORMANCE	YEAREND	AS INITIALLY	PERFORMANCE	CONTINUATION	BUDGET	INITIALLY
	v								
PI	E		STANDARD	PERFORMANCE	APPROPRIATED	STANDARD	BUDGET LEVEL	LEVEL	APPROPRIATED
CODE	L	PERFORMANCE INDICATOR NAME	FY 2018-2019	FY 2018-2019	FY 2019-2020	FY 2019-2020	FY 2020-2021	FY 2020-2021	FY 2020-2021
25992	K	Percent administrative expenses.	5%	2.83%	5%	5%	5%		
25993	S	Total expenses (operating expenses + capital	\$ 1,337,295,046	\$ 1,550,576,733	\$ 1,337,295,046	\$ 1,516,129,620	\$ 1,516,129,620		
		expenses)							
25994	S	Operating expenses for the Office of the Secretary	\$ 73,975,149	\$ 43,906,931	\$ 73,975,149	\$ 75,806,481	\$ 75,806,481		
		+ Office of Management and Finance			, , .	, , .	, , .		
		onice of Management and Finance							
-									
<u> </u>	<u> </u>								

1

3

4

.

6

۰

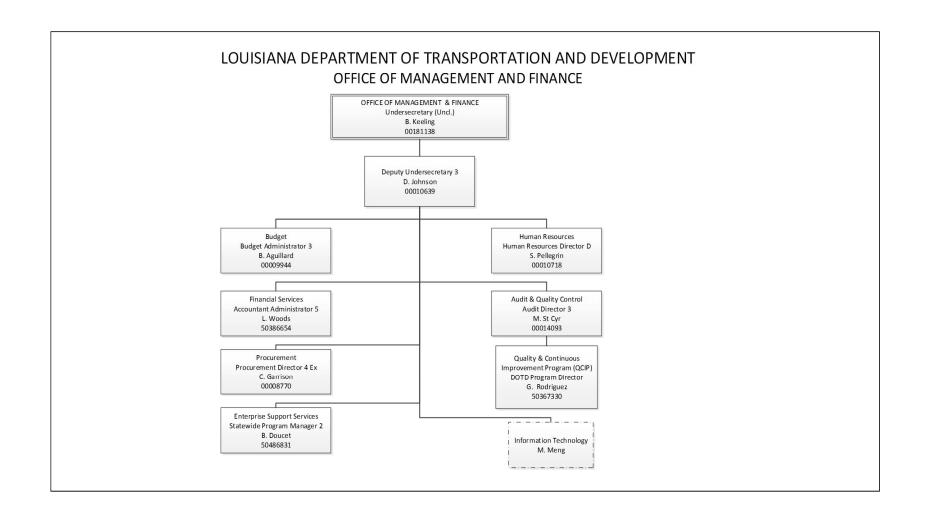
10/21/2019 - 8:31 AM 7 of 40 FY21_Operational_Plan_Form - Sec Activity 1 Obj.

OPERATIONAL PLAN FORM PROGRAM DESCRIPTION

PROGRAM NAME: 273 - 2000: Office of Management and Finance

PROGRAM AUTHORIZATION: § L.R.S. 36:506
PROGRAM MISSION: To support the mission of DOTD by providing services that enables the success of all DOTD agencies, offices, and programs.
PROGRAM GOAL(S):
Provide Quality Customer Service
Enhance Public Confidence
Deliver Critical Infrastructure Improvements
Operate a Safe and Efficient Infrastructure System
PROGRAM ACTIVITY: Support Services

10/21/2019 - 8:31 AM FY21_Operational_Plan_Form - Management and Finance



AGENCY ID: 273 - Administration

PROGRAM ID: 2000 - Management and Finance PROGRAM ACTIVITY: Support Services

1. K To deliver better, cleaner, safer and less congested modes of transportation by sustaining a highly skilled workforce at all levels within the Department by maintaining an overall turnover rate at or below the statewide turnover rate.

Children's Budget Link: Not Applicable

Human Resource Policies Beneficial to Women and Families Link: Not Applicable

Other Links (TANF, Tobacco Settlement, Workforce Development Commission, or Other): Not Applicable

Explanatory Note:

						DICATOR VALUES			
	L				PERFORMANCE		PERFORMANCE	PERFORMANCE	PERFORMANCE
	E		YEAREND	ACTUAL	STANDARD	EXISTING	AT	AT EXECUTIVE	STANDARD AS
LaPAS	V		PERFORMANCE	YEAREND	AS INITIALLY	PERFORMANCE	CONTINUATION	BUDGET	INITIALLY
PI	E		STANDARD	PERFORMANCE	APPROPRIATED	STANDARD	BUDGET LEVEL	LEVEL	APPROPRIATED
CODE	L	PERFORMANCE INDICATOR NAME	FY 2018-2019	FY 2018-2019	FY 2019-2020	FY 2019-2020	FY 2020-2021	FY 2020-2021	FY 2020-2021
24341	K	Turnover Rate	13%	12.21%	13%	13%	13%		
24342	S	Average number on board	4,200	4,037	4,200	4,200	4,200		
24343	S	Total Separations	546	493	546	546	546		

1

2

3

5

6

8

10/21/2019 - 8:31 AM 10 of 40 FY21_Operational_Plan_Form - OMF Activity 1 Obj.

OPERATIONAL PLAN FORM AGENCY (BUDGET UNIT) DESCRIPTION

AGENCY NUMBER AND NAME: 07 - 276 Engineering and Operations

AGENCY MISSION:

Engineering: To develop, construct and operate a safe, cost-effective and efficient highway and public infrastructure system which will satisfy the needs of the public and serve the economic State in an environmentally compatible manner.

Planning: To provide strategic direction for a seamless, multimodal transportation system.

Operations: To plan, design, build, sustain, and operate a safe and reliable multimodal transportation and infrastructure system that enhances mobility and economic opportunity.

Aviation: The Aviation Program has overall responsibility for facilitating, development, exercising regulatory oversight, and providing guidance for Louisiana's aviation system of over 650 public airports and heliports.

Multimodal Commerce: To administer the planning and programming functions of the Department related to commercial trucking, ports and waterways, and freight and passenger rail Office of Planning on intermodal issues, and implement the master plan as it relates to intermodal transportation.

AGENCY GOAL(S):

Provide Quality Customer Service Enhance Public Confidence Deliver Critical Infrastructure Improvements Operate a Safe and Efficient Infrastructure System

STATEMENT OF AGENCY STRATEGIES FOR DEVELOPMENT AND IMPLEMENTATION OF HUMAN RESOURCE POLICIES THAT ARE HELPFUL AND BENEFICIAL TO WOMEN AND FAMILIES:

DOTD is committed to maintaining human resources policies that are beneficial to families which include flexible work schedules, telecommuting, maintaining affirmative action goals for all segments of society, special leave for higher education endeavors, and tuition reimbursement for college courses.

10/21/2019 - 8:31 AM 11 of 40 FY21_Operational_ Plan_ Form - Agency Description 07-276

07A–273 - Administration - 14 - Operational Plan - 2020–2021

OPERATIONAL PLAN FORM PROGRAM DESCRIPTION

PROGRAM NAME: 276 - 1000: Engineering

PROGRAM AUTHORIZATION: § La. R.S. 36:507(B), 36:508 and Title 48

PROGRAM MISSION: To develop, construct and operate a safe, cost-effective and efficient highway and public infrastructure system which will satisfy the needs of the public and serve the economic development of the State in an environmentally compatible manner.

PROGRAM GOAL(S):

Provide Quality Customer Service Enhance Public Confidence Deliver Critical Infrastructure Improvements Operate a Safe and Efficient Infrastructure System

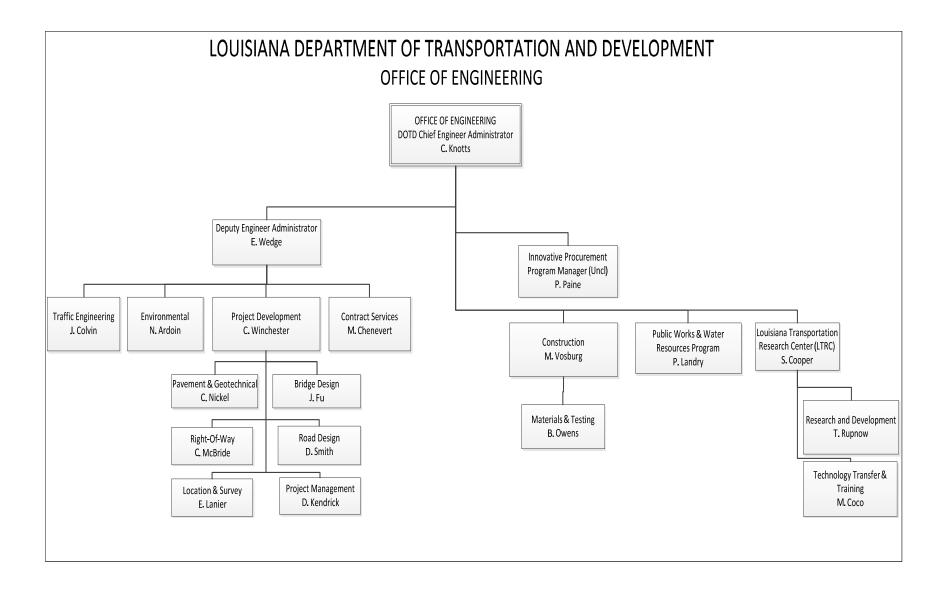
PROGRAM ACTIVITY: Operations and Maintenance

PROGRAM ACTIVITY: Support Services

PROGRAM ACTIVITY: Program and Project Delivery

10/21/2019 - 8:31 AM 12 of 40 FY21_Operational_ Plan_Form - Engineering

07A–273 - Administration - 15 - Operational Plan - 2020–2021



10/21/2019 - 8:31 AM 13 of 40 FY21_Operational_Plan_Form - Eng. Org Chart

AGENCY ID: 276 - Engineering and Operations

PROGRAM ID: 1000 - Engineering

PROGRAM ACTIVITY: Operations and Maintenance

1. K To effectively maintain and improve the Interstate Highway System so that 95% of the system pavement stays in fair or better condition each fiscal year.

Children's Budget Link: Not Applicable

Human Resource Policies Beneficial to Women and Families Link: Not Applicable

Other Links (TANF, Tobacco Settlement, Workforce Development Commission, or Other): Not Applicable

Explanatory Note:

					PERFORMANCE IN	DICATOR VALUES			
	L				PERFORMANCE		PERFORMANCE	PERFORMANCE	PERFORMANCE
	Е		YEAREND	ACTUAL	STANDARD	EXISTING	AT	AT EXECUTIVE	STANDARD AS
LaPAS	_		PERFORMANCE	YEAREND	AS INITIALLY	PERFORMANCE	CONTINUATION	BUDGET	INITIALLY
									The second secon
PI	Е		STANDARD	PERFORMANCE	APPROPRIATED	STANDARD	BUDGET LEVEL	LEVEL	APPROPRIATED
CODE	L	PERFORMANCE INDICATOR NAME	FY 2018-2019	FY 2018-2019	FY 2019-2020	FY 2019-2020	FY 2020-2021	FY 2020-2021	FY 2020-2021
14265	K	Percentage of Interstate Highway System	97%	98.59%	97%	97%	95%		
		pavement miles in fair or better condition							
25251	S	Total number of Interstate Highway System miles	1,620	1,620	1,620	1,620	1,620		
20201		Total named of interstate ringinary bystem intes	1,020	1,020	1,020	1,020	1,020		
25252	c	Total number of Interstate Highway System miles	1,571	1,597	1,571	1,571	1,539		
23232			1,3/1	1,397	1,3/1	1,3/1	1,339		
		in fair or better condition							
<u> </u>									

2

3

4

5

6

8

10/21/2019 - 8:31 AM FY21_Operational_ Plan_ Form - Eng. Activity 1 Obj.

AGENCY ID: 276 - Engineering and Operations

PROGRAM ID: 1000 - Engineering

PROGRAM ACTIVITY: Operations and Maintenance

1. K To effectively maintain and improve the National Highway System so that 85% of the system pavement stays in fair or better condition each fiscal year.

Children's Budget Link: Not Applicable

Human Resource Policies Beneficial to Women and Families Link: Not Applicable

Other Links (TANF, Tobacco Settlement, Workforce Development Commission, or Other): Not Applicable

Explanatory Note:

						DICATOR VALUES			
	L				PERFORMANCE		PERFORMANCE	PERFORMANCE	PERFORMANCE
	Е		YEAREND	ACTUAL	STANDARD	EXISTING	AT	AT EXECUTIVE	STANDARD AS
LaPAS	-		PERFORMANCE	YEAREND	AS INITIALLY	PERFORMANCE	CONTINUATION	BUDGET	INITIALLY
PI	Е		STANDARD	PERFORMANCE	APPROPRIATED	STANDARD	BUDGET LEVEL	LEVEL	APPROPRIATED
CODE	L	PERFORMANCE INDICATOR NAME	FY 2018-2019	FY 2018-2019	FY 2019-2020	FY 2019-2020	FY 2020-2021	FY 2020-2021	FY 2020-2021
14267	K	Percentage of National Highway System	95%	90.09%	95%	95%	85%		
		pavement miles in for or better condition							
25253	S	Total number of National Highway System miles	3,022	3,022	3,022	3,022	3,022		
		0 , ,	,	,	,	,	ŕ		
25254	S	Number of National Highway System miles in fair	2,871	2,722	2,871	2,871	2,569		
		or better condition							
-	1								

2

.

5

6

.

10/21/2019 - 8:31 AM 15 of 40 FY21_Operational_ Plan_ Form - Eng. Activity 2 Obj.

AGENCY ID: 276 - Engineering and Operations

PROGRAM ID: 1000 - Engineering

PROGRAM ACTIVITY: Operations and Maintenance

1. K To effectively maintain and improve the Statewide Highway System so that 75% of the system pavement stays in fair or better condition each fiscal year.

Children's Budget Link: Not Applicable

Human Resource Policies Beneficial to Women and Families Link: Not Applicable

Other Links (TANF, Tobacco Settlement, Workforce Development Commission, or Other): Not Applicable

Explanatory Note:

				PERFORMANCE INDICATOR VALUES					
						DICATOR VALUES	PERFORMANCE	PERFORMANCE	PERFORMANCE
	L				PERFORMANCE		PERFORMANCE	PERFORMANCE	PERFORMANCE
	E		YEAREND	ACTUAL	STANDARD	EXISTING	AT	AT EXECUTIVE	STANDARD AS
LaPAS	V		PERFORMANCE	YEAREND	AS INITIALLY	PERFORMANCE	CONTINUATION	BUDGET	INITIALLY
PI	Е		STANDARD	PERFORMANCE	APPROPRIATED	STANDARD	BUDGET LEVEL	LEVEL	APPROPRIATED
CODE	L	PERFORMANCE INDICATOR NAME	FY 2018-2019	FY 2018-2019	FY 2019-2020	FY 2019-2020	FY 2020-2021	FY 2020-2021	FY 2020-2021
21705	K	Percentage of Highways of Statewide Significance	90%	93.96%	90%	90%	75%		
		miles in fair or better condition							
25255	S	Total number of Highways of Statewide	6,304	6,302	6,304	6,304	6,304		
		Significance miles							
25256	S	Number of Highways of Statewide Significance	5,674	5,921	5,674	5,674	4,728		
		miles in fair or better condition							
			l l	l .	l .	l	l		

3

5

6

.

10/21/2019 - 8:31 AM FY21_Operational_ Plan_ Form - Eng. Activity 3 Obj.

07A-273 - Administration - 19 - Operational Plan - 2020-2021

AGENCY ID: 276 - Engineering and Operations

PROGRAM ID: 1000 - Engineering

PROGRAM ACTIVITY: Operations and Maintenance

1. K To effectively maintain and improve the Regional Highway System so that 60% of the system pavement stays in fair or better condition each fiscal year.

Children's Budget Link: Not Applicable

Human Resource Policies Beneficial to Women and Families Link: Not Applicable

Other Links (TANF, Tobacco Settlement, Workforce Development Commission, or Other): Not Applicable

Explanatory Note:

					PERFORMANCE IN	DICATOR VALUES			
	L				PERFORMANCE		PERFORMANCE	PERFORMANCE	PERFORMANCE
	Е		YEAREND	ACTUAL	STANDARD	EXISTING	AT	AT EXECUTIVE	STANDARD AS
LaPAS	V		PERFORMANCE	YEAREND	AS INITIALLY	PERFORMANCE	CONTINUATION	BUDGET	INITIALLY
PI	Е		STANDARD	PERFORMANCE	APPROPRIATED	STANDARD	BUDGET LEVEL	LEVEL	APPROPRIATED
CODE	L	PERFORMANCE INDICATOR NAME	FY 2018-2019	FY 2018-2019	FY 2019-2020	FY 2019-2020	FY 2020-2021	FY 2020-2021	FY 2020-2021
21706		Percentage of Regional Highway System miles in fair or better condition	70%	87.74%	70%	70%	60%		
25257	S	Total number of Regional Highway System miles	7,426	7,407	7,426	7,426	7,426		
25258		Number of Regional Highway System miles in fair or better condition	5,198	6,499	5,198	5,198	4,456		

2

.

5

6

7

10/21/2019 - 8:31 AM FY21_Operational_ Plan_ Form - Eng. Activity 4 Obj.

AGENCY ID: 276 - Engineering and Operations

PROGRAM ID: 1000 - Engineering

PROGRAM ACTIVITY: Operations and Maintenance

1. K
To sustain the condition and safety of Louisiana's On-system (State-owned) bridges, as part of the National Highway System, so that deck area of structurally deficient NHS bridges constitutes not more than 10% of the deck area of all the NHS bridges.

Children's Budget Link: Not Applicable

Human Resource Policies Beneficial to Women and Families Link: Not Applicable

Other Links (TANF, Tobacco Settlement, Workforce Development Commission, or Other): Not Applicable

Explanatory Note:

					PERFORMANCE IN	DICATOR VALUES			
	L				PERFORMANCE		PERFORMANCE	PERFORMANCE	PERFORMANCE
	Е		YEAREND	ACTUAL	STANDARD	EXISTING	AT	AT EXECUTIVE	STANDARD AS
LaPAS	V		PERFORMANCE	YEAREND	AS INITIALLY	PERFORMANCE	CONTINUATION	BUDGET	INITIALLY
PI	Е		STANDARD	PERFORMANCE	APPROPRIATED	STANDARD	BUDGET LEVEL	LEVEL	APPROPRIATED
CODE	L	PERFORMANCE INDICATOR NAME	FY 2018-2019	FY 2018-2019	FY 2019-2020	FY 2019-2020	FY 2020-2021	FY 2020-2021	FY 2020-2021
25420	K	Percentage of deck area of all structurally	10%	8.9%	10%	10%	10%		
		deficient On- System bridges							
25421	S	Total deck area of all On- System bridges	152,508,899	155,250,291	155,250,291	155,250,291	155,250,291		
25422	S	Total deck area of all structurally deficient On-	15,250,859	13,749,953	15,525,029	15,525,029	15,525,029		
		System bridges							

10/21/2019 - 8:31 AM FY21_Operational_Plan_Form - Eng. Activity 5 Obj.

AGENCY ID: 276 - Engineering and Operations

PROGRAM ID: 1000 - Engineering

PROGRAM ACTIVITY: Operations and Maintenance

1. K
To sustain the condition and safety of Louisiana's On-system (State-owned) bridges, as part of the Statewide or Regional Highway System, so that deck area of structurally deficient bridges constitutes not more than 20% of the deck area of all the SHS and RHS bridges.

Children's Budget Link: Not Applicable

Human Resource Policies Beneficial to Women and Families Link: Not Applicable

Other Links (TANF, Tobacco Settlement, Workforce Development Commission, or Other): Not Applicable

Explanatory Note:

					PERFORMANCE IN	DICATOR VALUES			
	L				PERFORMANCE		PERFORMANCE	PERFORMANCE	PERFORMANCE
	Е		YEAREND	ACTUAL	STANDARD	EXISTING	AT	AT EXECUTIVE	STANDARD AS
LaPAS	V		PERFORMANCE	YEAREND	AS INITIALLY	PERFORMANCE	CONTINUATION	BUDGET	INITIALLY
PI	Е		STANDARD	PERFORMANCE	APPROPRIATED	STANDARD	BUDGET LEVEL	LEVEL	APPROPRIATED
CODE	L	PERFORMANCE INDICATOR NAME	FY 2018-2019	FY 2018-2019	FY 2019-2020	FY 2019-2020	FY 2020-2021	FY 2020-2021	FY 2020-2021
25423	K	Percentage of deck area of all structurally deficient Off-System bridges	10%	8.1%	10%	10%	20%		
25424	S	Total deck area of all Off-System bridges	22,147,808	22,348,178	22,348,178	22,348,178	22,348,178		
25425		Total deck area of all structurally deficient Off- System bridges	2,214,780	1,908,794	2,214,780	2,214,780	4,469,636		

10/21/2019 - 8:31 AM 19 of 40 FY21_Operational_Plan_Form - Eng. Activity 6 Obj.

OPERATIONAL PLAN FORM PROGRAM DESCRIPTION

PROGRAM NAME: 276 - 3000: Office of Planning

PROGRAM AUTHORIZATION: § La. R.S. 36:508.1 and 48:228 through 48:233, both inclusive. Federal Statute: United States Code, Title 23, Highways

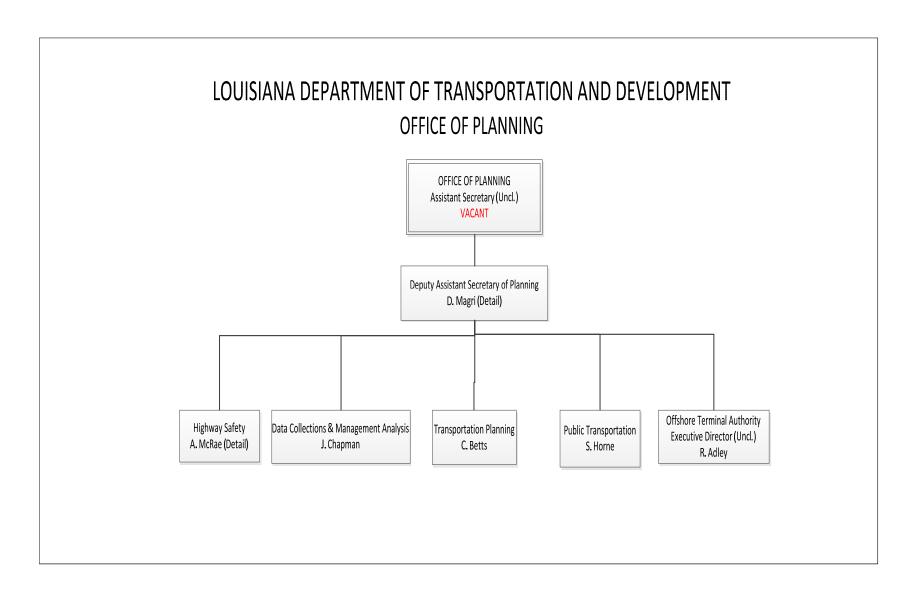
PROGRAM MISSION: Provide strategic direction for a seamless, multimodal transportation system.

PROGRAM GOAL(S):

Provide Quality Customer Service
Enhance Public Confidence
Deliver Critical Infrastructure Improvements
Operate a Safe and Efficient Infrastructure System

PROGRAM ACTIVITY: Operations and Maintenance
PROGRAM ACTIVITY: Support Services
PROGRAM ACTIVITY: Program and Project Delivery
PROGRAM ACTIVITY: Transit

10/21/2019 - 8:31 AM 20 of 40 FY21_Operational_Plan_Form - Planning



10/21/2019 - 8:31 AM 21 of 40 FY21_Operational_ Plan_Form - Planning Org Chart

AGENCY ID: 276 - Engineering and Operations

PROGRAM ID: 3000 - Planning

PROGRAM ACTIVITY: Program and Project Delivery

1. K Implement an average of three percent of the Louisiana Statewide Transportation Plan each fiscal year.

Children's Budget Link: Not Applicable

Human Resource Policies Beneficial to Women and Families Link: Not Applicable

Other Links (TANF, Tobacco Settlement, Workforce Development Commission, or Other): Not Applicable

Explanatory Note:

					DEDECORMANCE IN	DICATOR VALUE	PERFORMANCE INDICATOR VALUES						
						DICATOR VALUES	DEDECORATANCE	PERFORMANCE	PERFORMANCE				
	L				PERFORMANCE		PERFORMANCE						
	Е		YEAREND	ACTUAL	STANDARD	EXISTING	AT	AT EXECUTIVE	STANDARD AS				
LaPAS			PERFORMANCE	YEAREND	AS INITIALLY	PERFORMANCE	CONTINUATION	BUDGET	INITIALLY				
PI	E		STANDARD	PERFORMANCE	APPROPRIATED	STANDARD	BUDGET LEVEL	LEVEL	APPROPRIATED				
CODE	L	PERFORMANCE INDICATOR NAME	FY 2018-2019	FY 2018-2019	FY 2019-2020	FY 2019-2020	FY 2020-2021	FY 2020-2021	FY 2020-2021				
22388	K	Cumulative percent of elements in the Louisiana	3%	4.0%	3%	3%	3%						
		Statewide Transportation Plan implemented (i.e.,											
		completed or fully funded) in current year.											
22389	S	Total number of elements in the Louisiana	140	140	140	140	140						
		Statewide Transportation Plan											
22390		Cumulative number of elements implemented (i.e.	4	6	4	4	4						
		completed or fully funded) in the current year.											
		,,,,											
		·			-								

2

3

4

3

7

8

10/21/2019 - 8:31 AM 22 of 40 FY21_Operational_Plan_Form - Planning Activity 1 Obj.

07A-273 - Administration - 25 - Operational Plan - 2020-2021

AGENCY ID: 276 - Engineering and Operations

PROGRAM ID: 3000 - Planning PROGRAM ACTIVITY: Support Services

1. K
To achieve atleast a 10% reduction in fatal and serious injury crash rates at selected crash locations through the implementation of safety improvement projects each year focused on roadway departure and intersections.

Children's Budget Link: Not Applicable

Human Resource Policies Beneficial to Women and Families Link: Not Applicable

Other Links (TANF, Tobacco Settlement, Workforce Development Commission, or Other): Not Applicable

Explanatory Note:

					PERFORMANCE IN	DICATOR VALUES			
	L				PERFORMANCE		PERFORMANCE	PERFORMANCE	PERFORMANCE
	E		YEAREND	ACTUAL	STANDARD	EXISTING	AT	AT EXECUTIVE	STANDARD AS
LaPAS	V		PERFORMANCE	YEAREND	AS INITIALLY	PERFORMANCE	CONTINUATION	BUDGET	INITIALLY
PI	E		STANDARD	PERFORMANCE	APPROPRIATED	STANDARD	BUDGET LEVEL	LEVEL	APPROPRIATED
CODE	L	PERFORMANCE INDICATOR NAME	FY 2018-2019	FY 2018-2019	FY 2019-2020	FY 2019-2020	FY 2020-2021	FY 2020-2021	FY 2020-2021
NEW	K	Percent reduction in number of fatalities	N/A	N/A	N/A	N/A	10%		
NEW	S	Number of fatalities current year	N/A	N/A	N/A	N/A	N/A		
NEW	S	Number of fatalities previous year	N/A	N/A	N/A	N/A	N/A		

¹ Data captured for comparison at the end of the fiscal year.

8

10/21/2019 - 8:31 AM 23 of 40 FY21_Operational_Plan_Form - Planning Activity 2 Obj.

² New Objective

[.]

⁵

⁶

⁷

AGENCY ID: 276 - Engineering and Operations

PROGRAM ID: 3000 - Planning

PROGRAM ACTIVITY: Program and Project Delivery

1. K Maintain 90% or greaer of the Interstate Highway System in uncongested conditions each fiscal year.

Children's Budget Link: Not Applicable

Human Resource Policies Beneficial to Women and Families Link: Not Applicable

Other Links (TANF, Tobacco Settlement, Workforce Development Commission, or Other): Not Applicable

Explanatory Note:

		T .	1		DEDECORA (ANGE D	IDIG LEGO TILLITES			
						DICATOR VALUES			
	L				PERFORMANCE		PERFORMANCE	PERFORMANCE	PERFORMANCE
	Е		YEAREND	ACTUAL	STANDARD	EXISTING	AT	AT EXECUTIVE	STANDARD AS
LaPAS	V		PERFORMANCE	YEAREND	AS INITIALLY	PERFORMANCE	CONTINUATION	BUDGET	INITIALLY
PI	Е		STANDARD	PERFORMANCE	APPROPRIATED	STANDARD	BUDGET LEVEL	LEVEL	APPROPRIATED
CODE	L	PERFORMANCE INDICATOR NAME	FY 2018-2019	FY 2018-2019	FY 2019-2020	FY 2019-2020	FY 2020-2021	FY 2020-2021	FY 2020-2021
25429	K	Percent of the Interstate Highway System in	90%	78%	90%	90%	90%		
		uncongested condition.							
25430	S	Total mileage of Interstates Highways.	943	943	943	943	943		
25431	S	Miles of Interstate Highways in uncongested	848	736	848	848	848		
		condition.							
-									

1

2

3

5

.

2

8

10/21/2019 - 8:31 AM 24 of 40 FY21_Operational_Plan_Form - Planning Activity 3 Obj.

07A-273 - Administration - 27 - Operational Plan - 2020-2021

AGENCY ID: 276 - Engineering and Operations

PROGRAM ID: 3000 - Planning

PROGRAM ACTIVITY: Program and Project Delivery

1. K Maintain 90% or greater of the National Highway System (NHS) in uncongested conditions each fiscal year.

Children's Budget Link: Not Applicable

Human Resource Policies Beneficial to Women and Families Link: Not Applicable

Other Links (TANF, Tobacco Settlement, Workforce Development Commission, or Other): Not Applicable

Explanatory Note:

					PERFORMANCE IN	DICATOR VALUES			
	L				PERFORMANCE		PERFORMANCE	PERFORMANCE	PERFORMANCE
	E		YEAREND	ACTUAL	STANDARD	EXISTING	AT	AT EXECUTIVE	STANDARD AS
LaPAS	V		PERFORMANCE	YEAREND	AS INITIALLY	PERFORMANCE	CONTINUATION	BUDGET	INITIALLY
PI	E		STANDARD	PERFORMANCE	APPROPRIATED	STANDARD	BUDGET LEVEL	LEVEL	APPROPRIATED
CODE	L	PERFORMANCE INDICATOR NAME	FY 2018-2019	FY 2018-2019	FY 2019-2020	FY 2019-2020	FY 2020-2021	FY 2020-2021	FY 2020-2021
25432	K	Percent National Highway System (NHS) in	90%	98%	90%	90%	90%		
		uncongested condition.							
25433	S	Total mileage of National Highway System	2,112	2,112	2,112	2,112	2,112		
		(NHS).							
25434	-	Miles of National Highway System (NHS) in	1,900	2,071	1,900	1,900	1,900		
		congested condition.							

2

.

5

6

7

10/21/2019 - 8:31 AM 25 of 40 FY21_Operational_Plan_Form - Planning Activity 4 Obj.

07A-273 - Administration - 28 - Operational Plan - 2020-2021

OPERATIONAL PLAN FORM PROGRAM DESCRIPTION

PROGRAM NAME: 276 - 4000: Operations

PROGRAM AUTHORIZATION: § La. R.S. 36:508.2, 48:259, and 48:35

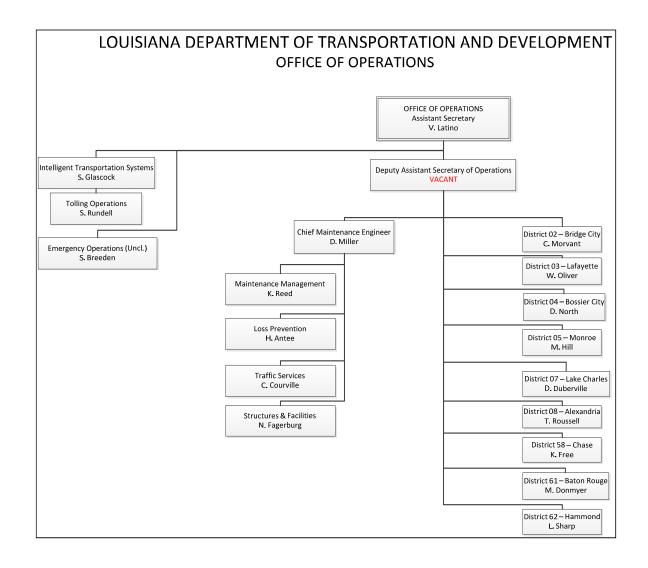
PROGRAM MISSION: Plan, design, build, sustain, and operate a safe and reliable multimodal transportation and infrastructure system that enhances mobility and economic opportunity.

PROGRAM GOAL(S):

Provide Quality Customer Service
Enhance Public Confidence
Deliver Critical Infrastructure Improvements
Operate a Safe and Efficient Infrastructure System

PROGRAM ACTIVITY: Operations and Maintenance
PROGRAM ACTIVITY: Support Services

10/21/2019 - 8:31 AM FY21_Operational_Plan_Form - Operations



AGENCY ID: 276 - Engineering and Operations

PROGRAM ID: 4000 - Operations PROGRAM ACTIVITY: Support Services

 $1. \\ \hline{\text{Maintain a comprehensive emergency management program which supports the state's emergency operations and DOTD's assigned responsibilities each fiscal year.}$

Children's Budget Link: Not Applicable

Human Resource Policies Beneficial to Women and Families Link: Not Applicable

Other Links (TANF, Tobacco Settlement, Workforce Development Commission, or Other): Not Applicable

Explanatory Note:

				PERFORMANCE INDICATOR VALUES						
				1		DICATOR VALUES	1	1		
	L				PERFORMANCE		PERFORMANCE	PERFORMANCE	PERFORMANCE	
	E		YEAREND	ACTUAL	STANDARD	EXISTING	AT	AT EXECUTIVE	STANDARD AS	
LaPAS	V		PERFORMANCE	YEAREND	AS INITIALLY	PERFORMANCE	CONTINUATION	BUDGET	INITIALLY	
PI	E		STANDARD	PERFORMANCE	APPROPRIATED	STANDARD	BUDGET LEVEL	LEVEL	APPROPRIATED	
CODE	L	PERFORMANCE INDICATOR NAME	FY 2018-2019	FY 2018-2019	FY 2019-2020	FY 2019-2020	FY 2020-2021	FY 2020-2021	FY 2020-2021	
22391	K	Percentage of programs updated each fiscal year.	90%	100%	90%	90%	90%			
22392	S	Total number of program components	6	6	6	6	6			
22393	S	Number of program components updated in	5	6	5	5	5			
		current year								

1

2

4

6

7

10/21/2019 - 8:31 AM 28 of 40 FY21_Operational_Plan_Form - Operations Activity 1 Obj.

07A–273 - Administration - 31 - Operational Plan - 2020–2021

AGENCY ID: 276 - Engineering and Operations

PROGRAM ID: 4000 - Operations PROGRAM ACTIVITY: Support Services

1. K To ensure safety by performing all required state-system bridge inspections for each fiscal year.

Children's Budget Link: Not Applicable

Human Resource Policies Beneficial to Women and Families Link: Not Applicable

Other Links (TANF, Tobacco Settlement, Workforce Development Commission, or Other): Not Applicable

Explanatory Note:

						DICATOR VALUES			
	L				PERFORMANCE		PERFORMANCE	PERFORMANCE	PERFORMANCE
	Е		YEAREND	ACTUAL	STANDARD	EXISTING	AT	AT EXECUTIVE	STANDARD AS
LaPAS	v		PERFORMANCE	YEAREND	AS INITIALLY	PERFORMANCE	CONTINUATION	BUDGET	INITIALLY
PI	Е		STANDARD	PERFORMANCE	APPROPRIATED	STANDARD	BUDGET LEVEL	LEVEL	APPROPRIATED
CODE	L	PERFORMANCE INDICATOR NAME	FY 2018-2019	FY 2018-2019	FY 2019-2020	FY 2019-2020	FY 2020-2021	FY 2020-2021	FY 2020-2021
25322	K	Percent of required state-system bridge	100%	86%	100%	100%	100%		
		inspections performed							
25323	S	Total number of required state-system bridge	4,711	5,524	5,524	5,524	5,524		
		inspections required			·		·		
25324	S	Total number of state-system bridge inspections	4,711	4,775	5,524	5,524	5,524		
		performed							

10/21/2019 - 8:31 AM 29 of 40 FY21_Operational_Plan_Form - Operations Activity 2 Obj.

DEPARTMENT ID: 07 - Department of Transportation and Development

AGENCY ID: 276 - Engineering and Operations PROGRAM ID: 4000 - Operations

PROGRAM ACTIVITY: Support Services

1. K To ensure safety by performing all required Off-system bridge inspections for each fiscal year.

Children's Budget Link: Not Applicable

Human Resource Policies Beneficial to Women and Families Link: Not Applicable

Other Links (TANF, Tobacco Settlement, Workforce Development Commission, or Other): Not Applicable

Explanatory Note:

					PERFORMANCE IN	IDICATOR VALUES			
	L				PERFORMANCE		PERFORMANCE	PERFORMANCE	PERFORMANCE
	Е		YEAREND	ACTUAL	STANDARD	EXISTING	AT	AT EXECUTIVE	STANDARD AS
LaPAS	V		PERFORMANCE	YEAREND	AS INITIALLY	PERFORMANCE	CONTINUATION	BUDGET	INITIALLY
PI	Е		STANDARD	PERFORMANCE	APPROPRIATED	STANDARD	BUDGET LEVEL	LEVEL	APPROPRIATED
CODE		PERFORMANCE INDICATOR NAME	FY 2018-2019	FY 2018-2019	FY 2019-2020	FY 2019-2020	FY 2020-2021	FY 2020-2021	FY 2020-2021
25325		Percent of required off-system bridge inspections	100%	172%	100%	100%	100%		
		performed							
25326	S	Total number of required off-system bridge	2,032	1,668	1,668	1,668	1,668		
		inspections required							
25327	S	Total number of off-system bridge inspections	2,032	2,874	1,668	1,668	1,668		
		performed							
					l	l			

10/21/2019 - 8:31 AM 30 of 40 FY21_Operational_Plan_Form - Operations Activity 3 Obj.

07A-273 - Administration - 33 - Operational Plan - 2020-2021

OPERATIONAL PLAN FORM PROGRAM DESCRIPTION

PROGRAM NAME: 276 - 6000: Aviation

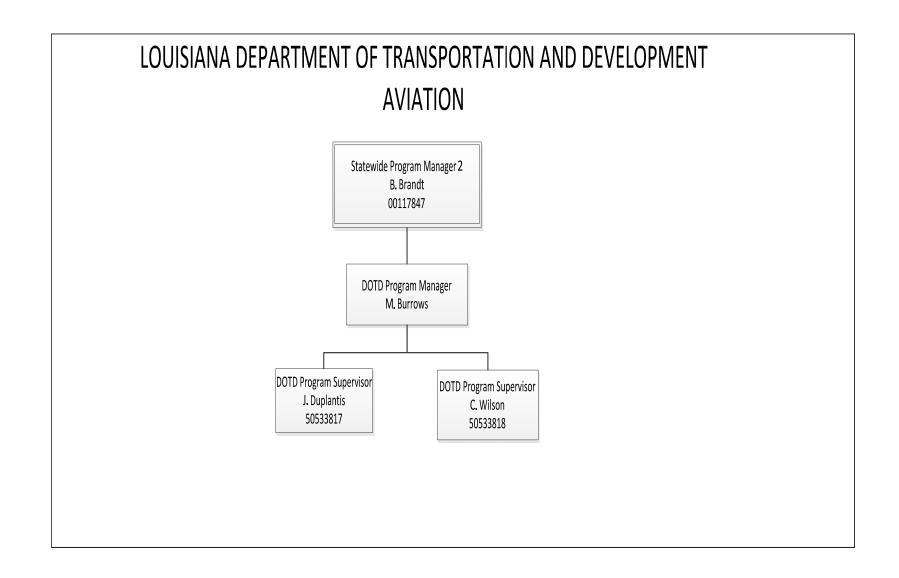
PROGRAM AUTHORIZATION: § La. R.S. 36:507 (A), 508.3, 2:5 to 2:6, and 2:801 et seq.

PROGRAM MISSION: The Aviation Program has overall responsibility for facilitating, development, exercising regulatory oversight, and providing guidance for Louisiana's aviation system of over 650 public and private airports and heliports.

PROGRAM GOAL(S):

Provide Quality Customer Service
Enhance Public Confidence
Deliver Critical Infrastructure Improvements
Operate a Safe and Efficient Infrastructure System

PROGRAM ACTIVITY: Aviation



DEPARTMENT ID: 07 - Department of Transportation and Development

AGENCY ID: 276 - Engineering and Operations

PROGRAM ID: 6000 - Aviation PROGRAM ACTIVITY: Aviation

1. K Improve aviation safety at the general aviation public-use airports by inspecting and documenting necessary infrastructure improvements for a safe and dependable operational environment of those engaged in aeronautics utilizing the Louisiana Airport System.

Children's Budget Link: Not Applicable

Human Resource Policies Beneficial to Women and Families Link: Not Applicable

Other Links (TANF, Tobacco Settlement, Workforce Development Commission, or Other): Not Applicable

Explanatory Note:

_									
					PERFORMANCE IN	IDICATOR VALUES			
	L				PERFORMANCE		PERFORMANCE	PERFORMANCE	PERFORMANCE
	E		YEAREND	ACTUAL	STANDARD	EXISTING	AT	AT EXECUTIVE	STANDARD AS
LaPAS	V		PERFORMANCE	YEAREND	AS INITIALLY	PERFORMANCE	CONTINUATION	BUDGET	INITIALLY
PI	E		STANDARD	PERFORMANCE	APPROPRIATED	STANDARD	BUDGET LEVEL	LEVEL	APPROPRIATED
CODE	L	PERFORMANCE INDICATOR NAME	FY 2018-2019	FY 2018-2019	FY 2019-2020	FY 2019-2020	FY 2020-2021	FY 2020-2021	FY 2020-2021
25331	K	Percentage of Public-Use Airports Inspected	100%	96.9%	100%	100%	100%		
25332	S	Total Number of Public-Owned Airports	65	64	64	64	64		
25333	S	Number of Public-Use Airports Inspected	65	62	64	64	64		

1

2

3

4

5

6

.

10/21/2019 - 8:31 AM System 4 FY21_Operational_Plan_Form - Aviation Activity 1 Obj.

DEPARTMENT ID: 07 - Department of Transportation and Development

AGENCY ID: 276 - Engineering and Operations

PROGRAM ID: 6000 - Aviation PROGRAM ACTIVITY: Aviation

1. K Improve the Airport Construction and Development Program performance at public-use airports by continually enhancing the safety of operations and infrastructure development through airport sponsor performance evaluations and technical assistance service engagements.

Children's Budget Link: Not Applicable

Human Resource Policies Beneficial to Women and Families Link: Not Applicable

Other Links (TANF, Tobacco Settlement, Workforce Development Commission, or Other): Not Applicable

Explanatory Note:

					PERFORMANCI	E INDICATOR VALUE	ES		
	L				PERFORMANCE		PERFORMANCE	PERFORMANCE	PERFORMANCE
	E		YEAREND	ACTUAL	STANDARD	EXISTING	AT	AT EXECUTIVE	STANDARD AS
LaPAS	V		ERFORMANC	YEAREND	AS INITIALLY	PERFORMANCE	CONTINUATION	BUDGET	INITIALLY
PI	E		STANDARD	PERFORMANCE	APPROPRIATED	STANDARD	BUDGET LEVEL	LEVEL	APPROPRIATED
CODE	L	PERFORMANCE INDICATOR NAME	FY 2018-2019	FY 2018-2019	FY 2019-2020	FY 2019-2020	FY 2020-2021	FY 2020-2021	FY 2020-2021
NEW	K	Percentage of Public-Use Airport	N/A	N/A	N/A	N/A	100% 1		
		Engagements							
NEW	S	Total Number of Public-Use Airports	N/A	N/A	N/A	N/A	64		
NEW	S	Number of Public-Use Airport Engagements	N/A	N/A	N/A	N/A	64		

1 New Objective

3

4

5

6

.

07A–273 - Administration - 37 - Operational Plan - 2020–2021

OPERATIONAL PLAN FORM PROGRAM DESCRIPTION

PROGRAM NAME: 276 - 7000: Office of Multimodal Commerce

PROGRAM AUTHORIZATION: § La. R.S. 36:508.3

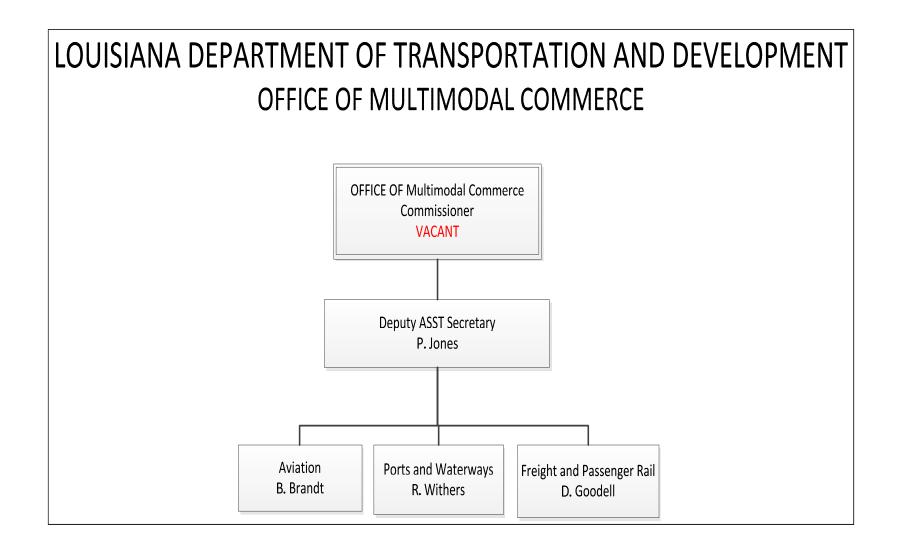
PROGRAM MISSION: To administer the planning and programming functions of the Department related to commercial trucking, ports and waterways, and freight and passenger rail development, advise the Office of Planning on intermodal issues, and implement the master plan as it relates to intermodal transportation.

PROGRAM GOAL(S):

Provide Quality Customer Service
Enhance Public Confidence
Deliver Critical Infrastructure Improvements
Operate a Safe and Efficient Infrastructure System

PROGRAM ACTIVITY: Program and Project Delivery

10/21/2019 - 8:31 AM FY21_Operational_Plan_Form - Multimodal Commerce



DEPARTMENT ID: 07 - Department of Transportation and Development

AGENCY ID: 276 - Engineering and Operations PROGRAM ID: 7000 - Office of Multimodal Commerce PROGRAM ACTIVITY: Program and Project Delivery

1. K To administer the State's maritime infrastructure development activities to ensure that Louisiana maintains its top position in maritime commerce as measured by the total foreign and domestic cargo tonnage, by investing in port and harbor infrastructure that will return to the state at least five times the state's investment in benefits.

Children's Budget Link: Not Applicable

Human Resource Policies Beneficial to Women and Families Link: Not Applicable

Other Links (TANF, Tobacco Settlement, Workforce Development Commission, or Other): Not Applicable

Explanatory Note:

						DICATOR VALUES			
	L				PERFORMANCE		PERFORMANCE	PERFORMANCE	PERFORMANCE
	Е		YEAREND	ACTUAL	STANDARD	EXISTING	AT	AT EXECUTIVE	STANDARD AS
LaPAS	V		PERFORMANCE	YEAREND	AS INITIALLY	PERFORMANCE	CONTINUATION	BUDGET	INITIALLY
PI	Ē		STANDARD	PERFORMANCE	APPROPRIATED	STANDARD	BUDGET LEVEL	LEVEL	APPROPRIATED
CODE	T	PERFORMANCE INDICATOR NAME	FY 2018-2019	FY 2018-2019	FY 2019-2020	FY 2019-2020	FY 2020-2021	FY 2020-2021	FY 2020-2021
	L							F Y 2020-2021	F Y 2020-2021
21658			\$ 5.00	\$ 36.80	\$ 5.00	\$ 5.00	\$ 5.00		
		State investment (i.e. Benefits compared to							
		State's cost)							
21659	S	State's share of construction expenditures	\$ 25,000,000	\$ 17,238,501.00	\$ 25,000,000	\$ 25,000,000	\$ 25,000,000		
21660	S	Prorated Quarterly economic benefits generated	\$ 300,000,000	\$ 410,364,554.00	\$ 300,000,000	\$ 300,000,000	\$ 300,000,000		
		from the project							
<u> </u>									
-							 		
<u> </u>							ļ		
								_	
			•	•	•	•			

3

,

6

7

8

10/21/2019 - 8:31 AM FY21_Operational_ Plan_Form - Multimodal Comm Activity Obj. 1

PROGRAM ID: 7000 - Office of Multimodal Commerce PROGRAM ACTIVITY: Program and Project Delivery

1. K To improve the Port Construction Program and Development Program performance at all active public port facilities by continually enhancing the infrastructure development.

Children's Budget Link: Not Applicable

Human Resource Policies Beneficial to Women and Families Link: Not Applicable

Other Links (TANF, Tobacco Settlement, Workforce Development Commission, or Other): Not Applicable

Explanatory Note

	Explanatory Note:								
					PERFORMANCE	INDICATOR VALU	ES		
	L				PERFORMANCE		PERFORMANCE	PERFORMANCE	PERFORMANCE
	E		YEAREND	ACTUAL	STANDARD	EXISTING	AT	AT EXECUTIVE	STANDARD AS
LaPAS	V		PERFORMANCE	YEAREND	AS INITIALLY	PERFORMANCE	CONTINUATION	BUDGET	INITIALLY
PI	E		STANDARD	PERFORMANCE	APPROPRIATED	STANDARD	BUDGET LEVEL	LEVEL	APPROPRIATED
CODE	L	PERFORMANCE INDICATOR NAME	FY 2018-2019	FY 2018-2019	FY 2019-2020	FY 2019-2020	FY 2020-2021	FY 2020-2021	FY 2020-2021
NEW	K	Performance evaluations conducted	N/A 1	N/A 1	N/A	N/A 1	34 1		
		annually.							
NEW	S	Number of evaluations conducted annually.	N/A 1	N/A	N/A	N/A 1	34 ¹		
NEW	S	Percent of evaluations conducted annually.	N/A 1	N/A	N/A	N/A	100% 1		
-									

1 New Objective

2

4

5

0

7

07A–273 - Administration - 41 - Operational Plan - 2020–2021

	FY 21 DOTD PROGRAM I	BUDGET STRUCTUR	E						
Y 273 ADMINISTRATION						AM ACTIVITY			
0 Secretary's Office Section 01	Secretary's Office	Admin-01	SS-02	P&PD-03	O&M-04	FERRY-05	LOTA-06	TRANS-07	AVIA-08
Section 09	Communications & Customer Service	X	x						
Section 37	Compliance Programs		x						
Section 47	Legal		Y Y						
0 Management and Finance	ELBU.	Admin-01	SS-02	P&PD-03	O&M-04	FERRY-05	LOTA-06	TRANS-07	AVIA-08
Section 10	Undersecretary's Office		Х				2011100		
Section 13	Information Services		х						
Section 14	Procurement		х						
Section 15	Financial Services		Х						
Section 16	Human Resources		Х						
Section 17	Quality Cont. Improvement Program		Х						
Section 26	Enterprise Support Services		Х						
Section 31	Audit & Quality Control		Х						
Section 38	Budget		Х						
Y 276 ENGINEERING AND OPERATIONS						AM ACTIVITY			
0 Engineering	n I (ITRA)	Admin-01	SS-02	P&PD-03	O&M-04	FERRY-05	LOTA-06	TRANS-07	AVIA-08
Section 19	Research (LTRC)			X			1		
Section 22	Materials & Testing			X			1		
Section 23	Real Estate			X	х		1		
Section 24 Section 25	Road Design Bridge & Structural Design			X X					
Section 25 Section 27	Bridge & Structural Design Traffic Engineering Development			X X			1		
Section 28	Environmental			X					
Section 30	Location & Survey			×					
Section 33	Training & Technology Transfer		x	^					
Section 34	Project Management			х					
Section 40	Construction			X					
Section 53	Chief Engineer Highways		Х						
Section 64	Water Resources & Public Works			х	х				
Section 67	Pavement and Geotechnical Services			х					
Section 80	Contract Services		Х	х					
0 Planning		Admin-01	SS-02	P&PD-03	O&M-04	FERRY-05	LOTA-06	TRANS-07	AVIA-08
Section 12	Assistant Secretary Multimodal Planning		Х	х					
Section 21	Data Collection & Analysis		Х	х					
Section 49	Louisiana Offshore Terminal Authority						Х		
Section 81	Public Transportation							Х	
Section 82	Highway Safety		X	X X					
Section 85 Operations	Transportation & Safety	Admin-01	X SS-02	P&PD-03	O&M-04	FERRY-05	LOTA-06	TRANS-07	AVIA-08
Operations District 02	New Orleans Metro (includes CCCD Bridge maintenance)	Admin-01	X X	P&PD-03 X	V&M-04 X	FERRY-05	LOTA-06	IRANS-07	AVIA-08
District 02 District 03	Lafayette		x	X	x	х			
District 03	Bossier City/Shreveport		x	×	x	^			
District 05	Monroe		x	x	x				
District 07	Lake Charles		X	X	X	x	1		
District 08	Alexandria		X	X	X		1		
Section 20	Former CCCD Ferries (Exp. only - No Employees)					Х			
Section 42	Maintenance Management				Х				
Section 45	Traffic Operations		х		x		1		
Section 50	Safety		х		х		1		
Section 51	Structures & Facilities Maintenance		х		Х	Х			
Section 55	Assistant Secretary District Operations	X	Х		Х				
Section 56	ITS (Intelligent Transportation Systems)				х				
District 58	Chase		Х	Х	Х	Х			
District 61	Baton Rouge		Х	Х	Х		1		
	Hammond		Х	Х	X				
District 62	LA 1 Toll Facility Operations	Admin Of	CC 02	P&PD-03	0&M-04	FERRY-05	LOTA-06	TRANS-07	AV//A 00
Section 70		Admin-01	SS-02	P&PD-03	U&M-04	FERRY-US	LUIA-06	IKANS-07	AVIA-08
Section 70 Aviation	Aviation		1						AVIA-08
Section 70 Notation Section 88	Aviation	Admin 01	\$5.02	D8.DD.03	08.04.04				
Section 70 Aviation Section 88 Office of Multimodal Commerce		Admin-01	SS-02	P&PD-03	O&M-04	FERRY-05	LOTA-06	TRANS-07	AVIA-00
Section 70	Ports and Waterways	Admin-01	SS-02	Х	O&M-04	FERRY-05	LOTA-06	IRANS-07	AVIA-00
Section 70 Aviation Section 88 Office of Multimodal Commerce		Admin-01	SS-02 X		O&M-04	FERRY-05	LOTA-06	IKANS-07	AVIA-00
Section 70 Aviation Section 88 Office of Multimodal Comm Section 65	nerce	nerce Ports and Waterways	Ports and Waterways	Ports and Waterways	Ports and Waterways X				

07A–273 - Administration - 42 - Operational Plan - 2020–2021

OPERATIONAL PLAN FORM OPERATIONAL PLAN ADDENDA

ORGANIZATION AND PROGRAM STRUCTURE CHARTS CHECKLIST:

Organization Chart Attached:X	Program and Activity Structure Chart Attached:X
OTHER: List any other attachments to operational plan.	
1.	
2.	
3.	
CONTACT PERSON(S):	
NAME: Barry Keeling	
TITLE: Undersecretary	
TELEPHONE: (225) 379-1270	
FAX: (225) 379-1848	
E-MAIL: Barry.Keeling@la.gov	
NAME: Don Johnson	
TITLE: Deputy Undersecretary	
TELEPHONE: (225) 379-1010	
FAX: (225) 379-1848	
E-MAIL: Don.Johnson@la.gov	
NAME: Johnathon Ballard	
TITLE: Strategic Planning and Reporting	
TELEPHONE: (225) 379-1448	
FAX: (225) 379-1848	
E-MAIL: johnathon.ballard2@la.gov	

10/21/2019 - 8:31 AM 40 of 40 FY21_Operational_Plan_Form - OP Addenda



This page has been intentionally left blank

Budget Request Overview

AGENCY SUMMARY STATEMENT

Total Agency

Means of Financing

Description	FY2018-2019 Actuals	Existing Operating Budget as of 10/01/2019	FY2020-2021 Total Request	Over/Under EOB	Percent Change
STATE GENERAL FUND (Direct)	_	_	_	_	_
STATE GENERAL FUND BY:	_	_	_	_	_
INTERAGENCY TRANSFERS	516,079	554,215	554,215	_	_
FEES & SELF-GENERATED	5,249	26,505	26,505	-	_
STATUTORY DEDICATIONS	43,385,604	51,907,181	51,979,287	72,106	0.14%
FEDERAL FUNDS	_	_	_	_	_
TOTAL MEANS OF FINANCING	\$43,906,931	\$52,487,901	\$52,560,007	\$72,106	0.14%

Fees and Self-Generated

	FY2018-2019	Existing Operating Budget	FY2020-2021		
Description	Actuals	as of 10/01/2019	Total Request	Over/Under EOB	Percent Change
Fees & Self-Generated	5,249	26,505	26,505	_	_
Total:	\$5,249	\$26,505	\$26,505	_	_

Statutory Dedications

	FY2018-2019	Existing Operating Budget	FY2020-2021		
Description	Actuals	as of 10/01/2019	Total Request	Over/Under EOB	Percent Change
Transportation Trust Fund-Federal	5,061,407	10,437,622	10,437,622	_	_
Transportation Trust Fund-Regular	38,324,197	41,469,559	41,541,665	72,106	0.17%
Total:	\$43,385,604	\$51,907,181	\$51,979,287	\$72,106	0.14%

Agency Expenditures

FY2018-2019 Actuals	Existing Operating Budget as of 10/01/2019	FY2020-2021 Total Request	Over/Under EOB	Percent Change
12,513,593	13,006,593	13,403,321	396,728	3.05%
242,099	210,877	210,877	_	_
7,707,691	8,114,969	8,295,642	180,673	2.23%
\$20,463,383	\$21,332,439	\$21,909,840	\$577,401	2.71%
145,853	162,795	162,795	_	_
621,334	1,053,228	1,053,228	_	_
244,704	434,121	434,121	_	_
\$1,011,892	\$1,650,144	\$1,650,144	_	_
\$1,764,387	\$5,109,598	\$4,604,303	\$(505,295)	(9.89)%
99,047	183,751	183,751	-	_
_	_	_	_	_
20,568,223	24,211,969	24,211,969	_	_
\$20,667,270	\$24,395,720	\$24,395,720	_	_
-	-	_	-	_
_	_	_	_	_
_	_	_	_	_
\$43,906,931	\$52,487,901	\$52,560,007	\$72,106	0.14%
186	186	188	2	1.08%
10	10	10	_	_
196	196	198	2	1.02%
_	_	_	_	_
_	_	_	_	_
196	196	198	2	1.02%
	Actuals 12,513,593 242,099 7,707,691 \$20,463,383 145,853 621,334 244,704 \$1,011,892 \$1,764,387 99,047 — 20,568,223 \$20,667,270 — \$43,906,931	Actuals as of 10/01/2019 12,513,593 13,006,593 242,099 210,877 7,707,691 8,114,969 \$20,463,383 \$21,332,439 145,853 162,795 621,334 1,053,228 244,704 434,121 \$1,011,892 \$1,650,144 \$1,764,387 \$5,109,598 99,047 183,751 — — 20,568,223 24,211,969 \$20,667,270 \$24,395,720 — — — — \$43,906,931 \$52,487,901 186 186 10 10 196 196 — — — — — —	Actuals as of 10/01/2019 Total Request 12,513,593 13,006,593 13,403,321 242,099 210,877 210,877 7,707,691 8,114,969 8,295,642 \$20,463,383 \$21,332,439 \$21,909,840 145,853 162,795 162,795 621,334 1,053,228 1,053,228 244,704 434,121 434,121 \$1,011,892 \$1,650,144 \$1,650,144 \$1,764,387 \$5,109,598 \$4,604,303 99,047 183,751 183,751 — — — 20,568,223 24,211,969 24,211,969 \$20,667,270 \$24,395,720 \$24,395,720 — — — — — — — — — \$24,395,720 \$24,395,720 \$43,906,931 \$52,487,901 \$52,560,007 186 186 188 10 10 10 196 198 —	Actuals as of 10/01/2019 Total Request Over/Under EOB 12,513,593 13,006,593 13,403,321 396,728 242,099 210,877 210,877 — 7,707,691 8,114,969 8,295,642 180,673 \$20,463,383 \$21,332,439 \$21,909,840 \$577,401 145,853 162,795 162,795 — 621,334 1,053,228 1,053,228 — 244,704 434,121 434,121 — \$1,011,892 \$1,650,144 \$1,650,144 — \$1,764,387 \$5,109,598 \$4,604,303 \$(505,295) 99,047 183,751 183,751 — 20,568,223 24,211,969 24,211,969 — \$20,667,270 \$24,395,720 \$24,395,720 — \$43,906,931 \$52,487,901 \$52,560,007 \$72,106 186 186 188 2 10 10 10 — 196 196 198 2 <t< td=""></t<>

Cost Detail

Means of Financing

Description	FY2018-2019 Actuals	Existing Operating Budget as of 10/01/2019	FY2020-2021 Total Request	Over/Under EOB
Interagency Transfers	516,079	554,215	554,215	_
Fees & Self-Generated	5,249	26,505	26,505	_
Transportation Trust Fund-Federal	5,061,407	10,437,622	10,437,622	_
Transportation Trust Fund-Regular	38,324,197	41,469,559	41,541,665	72,106
Total:	\$43,906,931	\$52,487,901	\$52,560,007	\$72,106

Salaries

Commitment Item	Name	FY2018-2019 Actuals	Existing Operating Budget as of 10/01/2019	FY2020-2021 Total Request	Over/Under EOB
5110000	TOTAL SALARIES	_	_	396,728	396,728
5110010	SAL-CLASS-TO-REG	11,393,480	11,846,954	11,846,954	_
5110015	SAL-CLASS-TO-OT	125,338	125,000	125,000	_
5110020	SAL-CLASS-TO-TERM	108,358	110,000	110,000	_
5110025	SAL-UNCLASS-TO-REG	865,214	924,639	924,639	_
5110035	SAL-UNCLASS-TO-TERM	21,204	_	_	_
Total Salaries:		\$12,513,593	\$13,006,593	\$13,403,321	\$396,728

Other Compensation

Commitment Item	Name	FY2018-2019 Actuals	Existing Operating Budget as of 10/01/2019	FY2020-2021 Total Request	Over/Under EOB
5120010	COMPENSATION/WAGES	62,650	49,608	49,608	_
5120035	STUDENT LABOR	179,106	161,269	161,269	_
5120105	COMP-CL-NON TO-OT	343	_	_	_
Total Other Compensation:		\$242,099	\$210,877	\$210,877	_

Related Benefits

Commitment Item	Name	FY2018-2019 Actuals	Existing Operating Budget as of 10/01/2019	FY2020-2021 Total Request	Over/Under EOB
5130000	TOTAL RELATED BENF	_	_	180,673	180,673
5130010	RET CONTR-STATE EMP	4,428,071	4,585,776	4,585,776	_
5130050	POSTRET BENEFITS	1,892,377	1,724,396	1,724,396	_
5130055	FICA TAX (OASDI)	11,110	19,620	19,620	_
5130060	MEDICARE TAX	170,211	178,668	178,668	_
5130065	UNEMPLOYMENT BENEFIT	5,264	_	_	_
5130070	GRP INS CONTRIBUTION	1,161,203	1,576,508	1,576,508	_
5130085	OTH RELATED BENEFIT	1,763	_	_	_
5130090	TAXABLE FRINGE BEN	28,087	30,001	30,001	_
5130095	NON-TAX FRINGE BEN	9,604	_	_	_
Total Related Benefits	1	\$7,707,691	\$8,114,969	\$8,295,642	\$180,673

Travel

Commitment Item	Name	FY2018-2019 Actuals	Existing Operating Budget as of 10/01/2019	FY2020-2021 Total Request	Over/Under EOB
5210010	IN-STATE TRAVEL-ADM	2,409	_	_	_
5210015	IN-STATE TRAVEL-CONF	5,752	_	_	_
5210020	IN-STATE TRAV-FIELD	52,687	109,295	109,295	_
5210030	IN-STATE TRV-IT/TRN	22	_	_	_
5210050	OUT-OF-STATE TRV-ADM	2,234	_	_	_
5210055	OUT-OF-STTRV-CONF	54,694	35,000	35,000	_
5210060	OUT-OF-STTRV-FIELD	7,584	11,500	11,500	_
5210065	OUT-OF-STTRV-BD MEM	500	_	_	_
5210090	TRAVEL EXP REIMBURSE	(101)	_	_	_
5210110	CONFERENCE REG FEES	15,068	4,000	4,000	_
5210115	CERTIFICATION FEES	5,005	3,000	3,000	_
Total Travel:		\$145,853	\$162,795	\$162,795	_

Operating Services

Commitment Item	Name	FY2018-2019 Actuals	Existing Operating Budget as of 10/01/2019	FY2020-2021 Total Request	Over/Under EOB
5310001	SERV-ADVERTISING	5,829	36,505	36,505	_
5310004	SERV-BANK FEES	25,072	_	_	_
5310005	SERV-PRINTING	11,028	60,000	60,000	_
5310006	SERV-TRAVEL & MEETNG	6,565	_	_	_
5310010	SERV-DUES & OTHER	63,549	141,726	141,726	_
5310011	SERV-SUBSCRIPTIONS	66,697	28,200	28,200	_
5310013	SERV-LAB FEES	4,197	7,500	7,500	_
5310014	SERV-DRUG TESTING	2,552	_	_	_
5310018	SERV-TEMP STAFFING	8,105	_	_	_
5310019	SERV-FREIGHT	721	_	_	_
5310025	SERV-LOCKSMITH	11	_	_	_
5310026	SERV-INVESTIGATE EXP	39	_	_	_
5310030	SERV-ADMIN FEES	21,859	72,510	72,510	_
5310031	SER-CRDT CRD TRN FEE	209	_	_	_
5310050	SERV-DUES & OTHER	125	_	_	_
5310400	SERV-MISC	2,039	4,000	4,000	_
5330008	MAINT-EQUIPMENT	1,658	_	_	_
5330016	MAINT-DATA PROC EQP	-	250,000	250,000	_
5340020	RENT-EQUIPMENT	371,693	400,000	400,000	_
5350002	UTIL-DATA LINE/CIRCT	22,156	46,787	46,787	_
5350004	UTIL-TELEPHONE SERV	2,129	6,000	6,000	_
5350006	UTIL-MAIL/DEL/POST	4,169	_	_	_
5350008	UTIL-DEL UPS/FED EXP	932	_	_	_
Total Operating Services:		\$621,334	\$1,053,228	\$1,053,228	_

- 51 -

Supplies

Commitment Item	Name	FY2018-2019 Actuals	Existing Operating Budget as of 10/01/2019	FY2020-2021 Total Request	Over/Under EOB
5410001	SUP-OFFICE SUPPLIES	213,651	395,121	395,121	_
5410003	SUP-BANKING	449	_	_	_
5410006	SUP-COMPUTER	35	_	_	_
5410007	SUP-CLOTHING/UNIFORM	166	_	_	_
5410009	SUP-EDUCATION & REC	13,514	5,000	5,000	_
5410010	SUP-TEXTBOOKS	1,382	_	_	_
5410012	SUP-PERIODICALS	70	_	_	_
5410013	SUP-FOOD & BEVERAGE	1,601	_	_	_
5410015	SUP-AUTO	34	_	_	_
5410016	SUP-BLD	2,457	5,000	5,000	_
5410032	SUP-REP/MNT SUP-OTHR	1,875	7,000	7,000	_
5410400	SUP-OTHER	2,835	_	_	_
5410510	SUP-CONS INV TRAD-IM	6,635	22,000	22,000	
Total Supplies:		\$244,704	\$434,121	\$434,121	_

Professional Services

Commitment Item	Name	FY2018-2019 Actuals	Existing Operating Budget as of 10/01/2019	FY2020-2021 Total Request	Over/Under EOB
5510001	PROF SERV-ACCT/AUDIT	199,635	1,046,031	1,046,031	_
5510003	PROF SERV-MGT CONSUL	1,070,583	2,206,294	1,700,999	(505,295)
5510004	PROF SERV-ENG/ARCHIT	290,204	457,273	457,273	_
5510005	PROF SERV-LEGAL	142,742	1,250,000	1,250,000	_
5510028	PROF SERV-ADV/PRINT	14,000	_	_	_
5510400	PROF SERV-OTHER	47,224	150,000	150,000	_
Total Professional Services:		\$1,764,387	\$5,109,598	\$4,604,303	\$(505,295)

Other Charges

Commitment Item	Name	FY2018-2019 Actuals	Existing Operating Budget as of 10/01/2019	FY2020-2021 Total Request	Over/Under EOB
5620013	MISC-PRIZES/AWARDS	132	_	_	_
5620063	MISC-OPERATNG SVCS	98,821	_	_	_
5620064	MISC-PROF SVCS	<u> </u>	183,751	183,751	_
5620066	MISC-TRVL IN STATE	94	_	_	_
Total Other Charges:		\$99,047	\$183,751	\$183,751	_

Interagency Transfers

Commitment Item	Name	FY2018-2019 Actuals	Existing Operating Budget as of 10/01/2019	FY2020-2021 Total Request	Over/Under EOB
5950002	IAT-SALARIES	184,621	177,514	177,514	_
5950008	IAT-POSTAGE	51,781	88,300	88,300	_
5950017	IAT-INSURANCE	165,769	169,721	169,721	_
5950033	IAT-INTER AGY TRANS	608,444	_	_	_
5950049	IAT-CIVIL SERVICE	1,351,985	_	_	_
5950051	IAT-OSUP	268,350	_	_	_
5950058	IAT-TECH SVCS	17,937,273	21,568,211	21,568,211	_
5950400	IAT-MISCELLANEOUS	_	2,208,223	2,208,223	_
Total Interagency Transfers:		\$20,568,223	\$24,211,969	\$24,211,969	_
Total Agency Expenditures:		\$43,906,931	\$52,487,901	\$52,560,007	\$72,106

PROGRAM SUMMARY STATEMENT

2731 - Office of the Secretary

Means of Financing

Description	FY2018-2019 Actuals	Existing Operating Budget as of 10/01/2019	FY2020-2021 Total Request	Over/Under EOB	Percent Change
STATE GENERAL FUND (Direct)	_	_	_	_	_
STATE GENERAL FUND BY:	_	_	_	_	_
INTERAGENCY TRANSFERS	_	_	_	_	_
FEES & SELF-GENERATED	_	_	_	_	_
STATUTORY DEDICATIONS	8,068,622	10,578,986	10,886,748	307,762	2.91%
FEDERAL FUNDS	_	-	_	-	_
TOTAL MEANS OF FINANCING	\$8,068,622	\$10,578,986	\$10,886,748	\$307,762	2.91%

Statutory Dedications

	FY2018-2019	Existing Operating Budget	FY2020-2021		
Description	Actuals	as of 10/01/2019	Total Request	Over/Under EOB	Percent Change
Transportation Trust Fund-Federal	775,789	2,039,614	2,039,614	-	_
Transportation Trust Fund-Regular	7,292,833	8,539,372	8,847,134	307,762	3.60%
Total:	\$8,068,622	\$10,578,986	\$10,886,748	\$307,762	2.91%

Program Expenditures

Description	FY2018-2019 Ex Actuals	xisting Operating Budget as of 10/01/2019	FY2020-2021 Total Request	Over/Under EOB	Percent Change
Salaries	4,415,426	4,649,114	4,854,201	205,087	4.41%
Other Compensation	108,964	145,117	145,117	_	_
Related Benefits	2,691,901	2,853,310	2,955,985	102,675	3.60%
TOTAL PERSONAL SERVICES	\$7,216,291	\$7,647,541	\$7,955,303	\$307,762	4.02%
Travel	62,557	72,848	72,848	_	_
Operating Services	120,673	175,713	175,713	_	_
Supplies	63,112	59,067	59,067	_	_
TOTAL OPERATING EXPENSES	\$246,343	\$307,628	\$307,628	_	_
PROFESSIONAL SERVICES	\$526,619	\$2,492,299	\$2,492,299	-	_
Other Charges	2,413	63,751	63,751	_	_
Debt Service	_	_	_	_	_
Interagency Transfers	76,956	67,767	67,767	_	_
TOTAL OTHER CHARGES	\$79,369	\$131,518	\$131,518	_	_
Acquisitions	_	_	_	_	_
Major Repairs	_	_	_	_	_
TOTAL ACQ. & MAJOR REPAIRS	_	_	_	_	_
TOTAL EXPENDITURES	\$8,068,622	\$10,578,986	\$10,886,748	\$307,762	2.91%
Program Positions					
Classified	60	60	62	2	3.33%
Unclassified	9	9	9	_	_
TOTAL AUTHORIZED T.O. FTE POSITIONS	69	69	71	2	2.90%
TOTAL AUTHORIZED OTHER CHARGES POSITIONS	_	_	_		-
TOTAL NON-T.O. FTE POSITIONS	_	_	_	_	_
TOTAL POSITIONS	69	69	71	2	2.90%

Cost Detail

Means of Financing

Description	FY2018-2019 Actuals	Existing Operating Budget as of 10/01/2019	FY2020-2021 Total Request	Over/Under EOB
Transportation Trust Fund-Federal	775,789	2,039,614	2,039,614	_
Transportation Trust Fund-Regular	7,292,833	8,539,372	8,847,134	307,762
Total:	\$8,068,622	\$10,578,986	\$10,886,748	\$307,762

Salaries

Commitment Item	Name	FY2018-2019 Actuals	Existing Operating Budget as of 10/01/2019	FY2020-2021 Total Request	Over/Under EOB
5110000	TOTAL SALARIES	_	_	205,087	205,087
5110010	SAL-CLASS-TO-REG	3,608,665	3,809,479	3,809,479	_
5110015	SAL-CLASS-TO-OT	351	25,000	25,000	_
5110020	SAL-CLASS-TO-TERM	59,997	30,000	30,000	_
5110025	SAL-UNCLASS-TO-REG	725,209	784,635	784,635	_
5110035	SAL-UNCLASS-TO-TERM	21,204	_	_	_
Total Salaries:		\$4,415,426	\$4,649,114	\$4,854,201	\$205,087

Other Compensation

Commitment Item	Name	FY2018-2019 Actuals	Existing Operating Budget as of 10/01/2019	FY2020-2021 Total Request	Over/Under EOB
5120010	COMPENSATION/WAGES	20,834	49,608	49,608	_
5120035	STUDENT LABOR	88,131	95,509	95,509	_
Total Other Compensation:		\$108,964	\$145,117	\$145,117	_

Related Benefits

Commitment Item	Name	FY2018-2019 Actuals	Existing Operating Budget as of 10/01/2019	FY2020-2021 Total Request	Over/Under EOB
5130000	TOTAL RELATED BENF	_	_	102,675	102,675
5130010	RET CONTR-STATE EMP	1,561,538	1,649,825	1,649,825	_
5130050	POSTRET BENEFITS	629,136	563,635	563,635	_
5130055	FICA TAX (OASDI)	5,470	13,665	13,665	_

Related Benefits (continued)

Commitment Item	Name	FY2018-2019 Actuals	Existing Operating Budget as of 10/01/2019	FY2020-2021 Total Request	Over/Under EOB
5130060	MEDICARE TAX	59,798	65,448	65,448	_
5130065	UNEMPLOYMENT BENEFIT	2,015	_	_	_
5130070	GRP INS CONTRIBUTION	415,396	546,936	546,936	_
5130085	OTH RELATED BENEFIT	1,763	_	_	_
5130090	TAXABLE FRINGE BEN	11,857	13,801	13,801	_
5130095	NON-TAX FRINGE BEN	4,928	_	_	_
Total Related Benefits	s:	\$2,691,901	\$2,853,310	\$2,955,985	\$102,675

Travel

Commitment Item	Name	FY2018-2019 Actuals	Existing Operating Budget as of 10/01/2019	FY2020-2021 Total Request	Over/Under EOB
5210010	IN-STATE TRAVEL-ADM	629	_	_	_
5210015	IN-STATE TRAVEL-CONF	2,659	_	_	_
5210020	IN-STATE TRAV-FIELD	31,305	63,848	63,848	_
5210030	IN-STATE TRV-IT/TRN	22	_	_	_
5210050	OUT-OF-STATE TRV-ADM	1,686	_	_	_
5210055	OUT-OF-STTRV-CONF	10,607	_	_	_
5210060	OUT-OF-STTRV-FIELD	6,135	6,000	6,000	_
5210065	OUT-OF-STTRV-BD MEM	500	_	_	_
5210110	CONFERENCE REG FEES	7,988	3,000	3,000	_
5210115	CERTIFICATION FEES	1,025	_	_	_
Total Travel:		\$62,557	\$72,848	\$72,848	_

Operating Services

Commitment Item	Name	FY2018-2019 Actuals	Existing Operating Budget as of 10/01/2019	FY2020-2021 Total Request	Over/Under EOB
5310001	SERV-ADVERTISING	3,419	13,000	13,000	_
5310005	SERV-PRINTING	4,974	10,000	10,000	_
5310006	SERV-TRAVEL & MEETNG	6,308	_	_	_

Operating Services (continued)

Commitment Item	Name	FY2018-2019 Actuals	Existing Operating Budget as of 10/01/2019	FY2020-2021 Total Request	Over/Under EOB
5310010	SERV-DUES & OTHER	7,083	99,926	99,926	_
5310011	SERV-SUBSCRIPTIONS	64,909	_	_	_
5310018	SERV-TEMP STAFFING	8,105	_	_	_
5310019	SERV-FREIGHT	721	_	_	_
5310026	SERV-INVESTIGATE EXP	39	<u> </u>	_	_
5310031	SER-CRDT CRD TRN FEE	209	_	_	_
5310050	SERV-DUES & OTHER	125	_	_	_
5310400	SERV-MISC	842	_	_	_
5330008	MAINT-EQUIPMENT	240	_	_	_
5350002	UTIL-DATA LINE/CIRCT	22,156	46,787	46,787	_
5350004	UTIL-TELEPHONE SERV	1,544	6,000	6,000	_
Total Operating Services:		\$120,673	\$175,713	\$175,713	_

Supplies

Commitment Item	Name	FY2018-2019 Actuals	Existing Operating Budget as of 10/01/2019	FY2020-2021 Total Request	Over/Under EOB
5410001	SUP-OFFICE SUPPLIES	58,227	59,067	59,067	_
5410006	SUP-COMPUTER	35	_	_	_
5410010	SUP-TEXTBOOKS	1,382	_	_	_
5410012	SUP-PERIODICALS	70	_	_	_
5410400	SUP-OTHER	1,201	_	_	_
5410510	SUP-CONS INV TRAD-IM	2,198	_	_	_
Total Supplies:		\$63,112	\$59,067	\$59,067	_

Professional Services

Commitment Item	Name	FY2018-2019 Actuals	Existing Operating Budget as of 10/01/2019	FY2020-2021 Total Request	Over/Under EOB
5510001	PROF SERV-ACCT/AUDIT	_	605,026	605,026	_
5510003	PROF SERV-MGT CONSUL	32,505	30,000	30,000	_
5510004	PROF SERV-ENG/ARCHIT	290,204	457,273	457,273	_
5510005	PROF SERV-LEGAL	142,742	1,250,000	1,250,000	_
5510028	PROF SERV-ADV/PRINT	14,000	_	_	_
5510400	PROF SERV-OTHER	47,169	150,000	150,000	_
Total Professional Services:		\$526,619	\$2,492,299	\$2,492,299	_

Other Charges

Commitment Item	Name	FY2018-2019 Actuals	Existing Operating Budget as of 10/01/2019	FY2020-2021 Total Request	Over/Under EOB
5620013	MISC-PRIZES/AWARDS	132	_	_	_
5620063	MISC-OPERATNG SVCS	2,187	_	_	_
5620064	MISC-PROF SVCS	_	63,751	63,751	_
5620066	MISC-TRVL IN STATE	94	_	_	_
Total Other Charges:		\$2,413	\$63,751	\$63,751	_

Interagency Transfers

Commitment Item	Name	FY2018-2019 Actuals	Existing Operating Budget as of 10/01/2019	FY2020-2021 Total Request	Over/Under EOB
5950017	IAT-INSURANCE	76,956	67,767	67,767	_
Total Interagency Transfers:		\$76,956	\$67,767	\$67,767	_
Total Expenditures for Program 2731		\$8,068,622	\$10,578,986	\$10,886,748	\$307,762

2732 - Office of Management and Finance

Means of Financing

Description	FY2018-2019 Actuals	Existing Operating Budget as of 10/01/2019	FY2020-2021 Total Request	Over/Under EOB	Percent Change
STATE GENERAL FUND (Direct)	_	_	_	_	_
STATE GENERAL FUND BY:	<u> </u>	_	_	_	_
INTERAGENCY TRANSFERS	516,079	554,215	554,215	_	_
FEES & SELF-GENERATED	5,249	26,505	26,505	_	_
STATUTORY DEDICATIONS	35,316,982	41,328,195	41,092,539	(235,656)	(0.57)%
FEDERAL FUNDS		_	_	_	_
TOTAL MEANS OF FINANCING	\$35,838,310	\$41,908,915	\$41,673,259	\$(235,656)	(0.56)%

Fees and Self-Generated

Description	FY2018-2019 Actuals	Existing Operating Budget as of 10/01/2019	FY2020-2021 Total Request	Over/Under EOB	Percent Change
Fees & Self-Generated	5,249	26,505	26,505	_	_
Total:	\$5,249	\$26,505	\$26,505	_	_

Statutory Dedications

	FY2018-2019	Existing Operating Budget	FY2020-2021		
Description	Actuals	as of 10/01/2019	Total Request	Over/Under EOB	Percent Change
Transportation Trust Fund-Federal	4,285,618	8,398,008	8,398,008	_	_
Transportation Trust Fund-Regular	31,031,364	32,930,187	32,694,531	(235,656)	(0.72)%
Total:	\$35,316,982	\$41,328,195	\$41,092,539	\$(235,656)	(0.57)%

Program Expenditures

Description	FY2018-2019 Ex Actuals	isting Operating Budget as of 10/01/2019	FY2020-2021 Total Request	Over/Under EOB	Percent Change
Salaries	8,098,167	8,357,479	8,549,120	191,641	2.29%
Other Compensation	133,135	65,760	65,760		_
Related Benefits	5,015,789	5,261,659	5,339,657	77,998	1.48%
TOTAL PERSONAL SERVICES	\$13,247,091	\$13,684,898	\$13,954,537	\$269,639	1.97%
Travel	83,296	89,947	89,947	_	_
Operating Services	500,661	877,515	877,515	_	_
Supplies	181,592	375,054	375,054	_	_
TOTAL OPERATING EXPENSES	\$765,549	\$1,342,516	\$1,342,516	_	_
PROFESSIONAL SERVICES	\$1,237,768	\$2,617,299	\$2,112,004	\$(505,295)	(19.31)%
Other Charges	96,634	120,000	120,000	_	_
Debt Service	_	_	_	_	_
Interagency Transfers	20,491,267	24,144,202	24,144,202	_	_
TOTAL OTHER CHARGES	\$20,587,901	\$24,264,202	\$24,264,202	_	_
Acquisitions	_	_	_	_	_
Major Repairs	_	_	_	_	_
TOTAL ACQ. & MAJOR REPAIRS	_	_	_	_	_
TOTAL EXPENDITURES	\$35,838,310	\$41,908,915	\$41,673,259	\$(235,656)	(0.56)%
Program Positions					
Classified	126	126	126	_	_
Unclassified	1	1	1	_	_
TOTAL AUTHORIZED T.O. FTE POSITIONS	127	127	127	_	_
TOTAL AUTHORIZED OTHER CHARGES POSITIONS	_	_			_
TOTAL NON-T.O. FTE POSITIONS	_	_	_	_	_

TOTAL POSITIONS

127

127

127

Cost Detail

Means of Financing

Description	FY2018-2019 Actuals	Existing Operating Budget as of 10/01/2019	FY2020-2021 Total Request	Over/Under EOB
Interagency Transfers	516,079	554,215	554,215	_
Fees & Self-Generated	5,249	26,505	26,505	_
Transportation Trust Fund-Federal	4,285,618	8,398,008	8,398,008	_
Transportation Trust Fund-Regular	31,031,364	32,930,187	32,694,531	(235,656)
Total:	\$35,838,310	\$41,908,915	\$41,673,259	\$(235,656)

Salaries

Commitment Item	Name	FY2018-2019 Actuals	Existing Operating Budget as of 10/01/2019	FY2020-2021 Total Request	Over/Under EOB
5110000	TOTAL SALARIES	_	_	191,641	191,641
5110010	SAL-CLASS-TO-REG	7,784,815	8,037,475	8,037,475	_
5110015	SAL-CLASS-TO-OT	124,986	100,000	100,000	_
5110020	SAL-CLASS-TO-TERM	48,361	80,000	80,000	_
5110025	SAL-UNCLASS-TO-REG	140,005	140,004	140,004	_
Total Salaries:		\$8,098,167	\$8,357,479	\$8,549,120	\$191,641

Other Compensation

Commitment Item	Name	FY2018-2019 Actuals	Existing Operating Budget as of 10/01/2019	FY2020-2021 Total Request	Over/Under EOB
5120010	COMPENSATION/WAGES	41,817	_	_	_
5120035	STUDENT LABOR	90,975	65,760	65,760	_
5120105	COMP-CL-NON TO-OT	343	_	_	_
Total Other Compensation:		\$133,135	\$65,760	\$65,760	_

Related Benefits

Commitment Item	Name	FY2018-2019 Actuals	Existing Operating Budget as of 10/01/2019	FY2020-2021 Total Request	Over/Under EOB
5130000	TOTAL RELATED BENF	_	_	77,998	77,998
5130010	RET CONTR-STATE EMP	2,866,533	2,935,951	2,935,951	_
5130050	POSTRET BENEFITS	1,263,241	1,160,761	1,160,761	_
5130055	FICA TAX (OASDI)	5,640	5,955	5,955	_
5130060	MEDICARE TAX	110,413	113,220	113,220	_
5130065	UNEMPLOYMENT BENEFIT	3,248	_	_	_
5130070	GRP INS CONTRIBUTION	745,807	1,029,572	1,029,572	_
5130090	TAXABLE FRINGE BEN	16,230	16,200	16,200	_
5130095	NON-TAX FRINGE BEN	4,677	_	_	_
Total Related Benefits	s:	\$5,015,789	\$5,261,659	\$5,339,657	\$77,998

Travel

Commitment Item	Name	FY2018-2019 Actuals	Existing Operating Budget as of 10/01/2019	FY2020-2021 Total Request	Over/Under EOB
5210010	IN-STATE TRAVEL-ADM	1,780	_	_	_
5210015	IN-STATE TRAVEL-CONF	3,093	_	_	_
5210020	IN-STATE TRAV-FIELD	21,381	45,447	45,447	_
5210050	OUT-OF-STATE TRV-ADM	548	_	_	_
5210055	OUT-OF-STTRV-CONF	44,087	35,000	35,000	_
5210060	OUT-OF-STTRV-FIELD	1,448	5,500	5,500	_
5210090	TRAVEL EXP REIMBURSE	(101)	_	_	_
5210110	CONFERENCE REG FEES	7,080	1,000	1,000	_
5210115	CERTIFICATION FEES	3,980	3,000	3,000	_
Total Travel:		\$83,296	\$89,947	\$89,947	_

Operating Services

Commitment Item	Name	FY2018-2019 Actuals	Existing Operating Budget as of 10/01/2019	FY2020-2021 Total Request	Over/Under EOB
5310001	SERV-ADVERTISING	2,410	23,505	23,505	_
5310004	SERV-BANK FEES	25,072	_	_	_
5310005	SERV-PRINTING	6,054	50,000	50,000	_
5310006	SERV-TRAVEL & MEETNG	257	_	_	_
5310010	SERV-DUES & OTHER	56,467	41,800	41,800	_
5310011	SERV-SUBSCRIPTIONS	1,788	28,200	28,200	_
5310013	SERV-LAB FEES	4,197	7,500	7,500	_
5310014	SERV-DRUG TESTING	2,552	_	_	_
5310025	SERV-LOCKSMITH	11	_	_	_
5310030	SERV-ADMIN FEES	21,859	72,510	72,510	_
5310400	SERV-MISC	1,197	4,000	4,000	_
5330008	MAINT-EQUIPMENT	1,418	_	_	_
5330016	MAINT-DATA PROC EQP	_	250,000	250,000	_
5340020	RENT-EQUIPMENT	371,693	400,000	400,000	_
5350004	UTIL-TELEPHONE SERV	585	_	_	_
5350006	UTIL-MAIL/DEL/POST	4,169	_	_	_
5350008	UTIL-DEL UPS/FED EXP	932	_	_	_
Total Operating Services:		\$500,661	\$877,515	\$877,515	_

Supplies

Commitment Item	Name	FY2018-2019 Actuals	Existing Operating Budget as of 10/01/2019	FY2020-2021 Total Request	Over/Under EOB
5410001	SUP-OFFICE SUPPLIES	155,425	336,054	336,054	_
5410003	SUP-BANKING	449	_	_	_
5410007	SUP-CLOTHING/UNIFORM	166	_	_	_
5410009	SUP-EDUCATION & REC	13,514	5,000	5,000	_
5410013	SUP-FOOD & BEVERAGE	1,601	_	<u> </u>	_

Supplies (continued)

Commitment Item	Name	FY2018-2019 Actuals	Existing Operating Budget as of 10/01/2019	FY2020-2021 Total Request	Over/Under EOB
5410015	SUP-AUTO	34	_	_	_
5410016	SUP-BLD	2,457	5,000	5,000	_
5410032	SUP-REP/MNT SUP-OTHR	1,875	7,000	7,000	_
5410400	SUP-OTHER	1,634	_	_	_
5410510	SUP-CONS INV TRAD-IM	4,438	22,000	22,000	_
Total Supplies:		\$181,592	\$375,054	\$375,054	_

Professional Services

Commitment Item	Name	FY2018-2019 Actuals	Existing Operating Budget as of 10/01/2019	FY2020-2021 Total Request	Over/Under EOB
5510001	PROF SERV-ACCT/AUDIT	199,635	441,005	441,005	_
5510003	PROF SERV-MGT CONSUL	1,038,078	2,176,294	1,670,999	(505,295)
5510400	PROF SERV-OTHER	55	_	_	_
Total Professional Services:		\$1,237,768	\$2,617,299	\$2,112,004	\$(505,295)

Other Charges

Commitment Item	Name	FY2018-2019 Actuals	Existing Operating Budget as of 10/01/2019	FY2020-2021 Total Request	Over/Under EOB
5620063	MISC-OPERATNG SVCS	96,634	_	_	_
5620064	MISC-PROF SVCS	_	120,000	120,000	_
Total Other Charges:		\$96,634	\$120,000	\$120,000	_

Interagency Transfers

Commitment Item	Name	FY2018-2019 Actuals	Existing Operating Budget as of 10/01/2019	FY2020-2021 Total Request	Over/Under EOB
5950002	IAT-SALARIES	184,621	177,514	177,514	_
5950008	IAT-POSTAGE	51,781	88,300	88,300	_
5950017	IAT-INSURANCE	88,813	101,954	101,954	_
5950033	IAT-INTER AGY TRANS	608,444	_	_	_
5950049	IAT-CIVIL SERVICE	1,351,985	_	_	_

Interagency Transfers (continued)

Commitment Item	Name	FY2018-2019 Actuals	Existing Operating Budget as of 10/01/2019	FY2020-2021 Total Request	Over/Under EOB
5950051	IAT-OSUP	268,350	_	_	_
5950058	IAT-TECH SVCS	17,937,273	21,568,211	21,568,211	_
5950400	IAT-MISCELLANEOUS	<u> </u>	2,208,223	2,208,223	_
Total Interagency Transfers:		\$20,491,267	\$24,144,202	\$24,144,202	_
Total Expenditures for Program 2732		\$35,838,310	\$41,908,915	\$41,673,259	\$(235,656)
Total Agency Expenditures:		\$43,906,931	\$52,487,901	\$52,560,007	\$72,106

Source of Funding Summary

Agency Overview

SOURCE OF FUNDING SUMMARY

Agency Overview

Interagency Transfers

	FY2018-2019 E	FY2018-2019 Existing Operating Budget			
Description	Actuals	as of 10/01/2019	Total Request	Over/Under EOB	Form ID
STATEWIDE MAPPING	516,079	554,215	554,215	-	639
Total Interagency Transfers	\$516,079	\$554,215	\$554,215	_	

Fees & Self-Generated

Description	FY2018-2019 Actuals	Existing Operating Budget as of 10/01/2019	FY2020-2021 Total Request	Over/Under EOB	Form ID
MISC COLLECTIONS	5,249	26,505	26,505		974
Total Fees & Self-Generated	\$5,249	\$26,505	\$26,505	_	

Statutory Dedications

Description	FY2018-2019 Actuals	Existing Operating Budget as of 10/01/2019	FY2020-2021 Total Request	Over/Under EOB	Form ID
TTF - FEDERAL	5,061,407	10,437,622	10,437,622	_	349
TTF - REGULAR	38,324,197	41,469,559	41,541,665	72,106	350
Total Statutory Dedications	\$43,385,604	\$51,907,181	\$51,979,287	\$72,106	
Total Sources of Funding:	\$43,906,932	\$52,487,901	\$52,560,007	\$72,106	

Source of Funding Detail Interagency Transfers

SOURCE OF FUNDING DETAIL

Interagency Transfers

Form 639 — 273 - IAT - Statewide Topographic Mapping

	Existing Opera	Existing Operating Budget as of 10/01/2019			FY2020-2021 Total Request			FY2021-2022 Projected		
Expenditures	Means of Financing	In-Kind Match	Cash Match	Means of Financing	In-Kind Match	Cash Match	Means of Financing	In-Kind Match	Cash Match	
Salaries	_	_	_	_	_	_	_	_	_	
Other Compensation		_	_	_	_	_	_	_	_	
Related Benefits	_	_	_	_	_	_	_	_	_	
TOTAL PERSONAL SERVICES	_	_	_	_	_	_	_	_	_	
Travel	_	_	_	_	_	_	_	_	_	
Operating Services	_	_	_	_	_	_	_	_	_	
Supplies	_	_	_	_	_	_	_	_	_	
TOTAL OPERATING EXPENSES	_	_	_	_	_	_	_	_	_	
PROFESSIONAL SERVICES	_	_	_	_	_	_	_	_	_	
Other Charges	_	_	_	_	_	_	_	<u> </u>	_	
Debt Service	_	_	_	_	_	_	_	_	_	
Interagency Transfers	554,215	_	_	554,215	_	_	554,215	_	_	
TOTAL OTHER CHARGES	\$554,215	_	_	\$554,215	_	_	\$554,215	_	_	
Acquisitions	_	_	_	_	_	_	_	_	_	
Major Repairs	_	_	_	_	_	_	_	_	_	
TOTAL ACQ. & MAJOR REPAIRS	_	_	_	_	_	_	_	_	_	
TOTAL EXPENDITURES	\$554,215	_	_	\$554,215	_	_	\$554,215	_	_	

Source of Funding Detail Interagency Transfers

Form 639 — 273 - IAT - Statewide Topographic Mapping

Question	Narrative Response
State the purpose, source and legal citation.	This funding is received from other state agencies and departments for the Statewide Topographic Mapping initiative. Per RS 48:36, the department shall develop and maintain a statewide digital geospatial database for topographic mapping with the assistance of other state agencies or departments. The department shall act as authority for geographic names, set standards for the mapping of topographic features, and plan and manage data collection for incorporation into a statewide database for topographic mapping.
Agency discretion or Federal requirement?	Agency discretion
Describe any budgetary peculiarities.	N/A
Is the Total Request amount for multiple years?	July 1, 2020 to June 30, 2021
Additional information or comments.	N/A
Provide the amount of any indirect costs.	N/A
Any indirect costs funded with other MOF?	N/A
Objectives and indicators in the Operational Plan.	N/A
Additional information or comments.	

Source of Funding Detail Fees & Self-Generated

Fees & Self-Generated

Form 974 — 273 - Fees and Self-Generated Miscellaneous Collections

	Existing Operating Budget as of 10/01/2019			FY202	FY2020-2021 Total Request			FY2021-2022 Projected		
Expenditures	Means of Financing	In-Kind Match	Cash Match	Means of Financing	In-Kind Match	Cash Match	Means of Financing	In-Kind Match	Cash Match	
Salaries	_	_	_	_	_	_	_	_	_	
Other Compensation	_	_	_	_	_	_	_	_	_	
Related Benefits	_	_	_	_	_	_	_	_	_	
TOTAL PERSONAL SERVICES	_	_	_	_	_	_	_	_	_	
Travel	_	_	_	_	_	_	_	_	_	
Operating Services	11,505	_	_	11,505	_	_	_	_	_	
Supplies	15,000	_	_	15,000	_	_	_	_	_	
TOTAL OPERATING EXPENSES	\$26,505	_	_	\$26,505	_	_	_	_	_	
PROFESSIONAL SERVICES	_	_	_	_	_	_	_	_	_	
Other Charges	_	_	_	_	_	_	_	_	_	
Debt Service	_	_	_	_	_	_	_	_	_	
Interagency Transfers	<u>—</u>	_	_	_	_	_	_	_	_	
TOTAL OTHER CHARGES	_	_	_	_	_	_	_	_	_	
Acquisitions		_	_	_	_	_	_	_	_	
Major Repairs	_	_	_	_	_	_	_	_	_	
TOTAL ACQ. & MAJOR REPAIRS	_	_	_	_	_	_	_	_	_	
TOTAL EXPENDITURES	\$26,505	_	_	\$26,505	_	_	_	_	_	

Source of Funding Detail Fees & Self-Generated

Form 974 — 273 - Fees and Self-Generated Miscellaneous Collections

Question	Narrative Response
State the purpose, source and legal citation.	Revenues collected by DOTD from the sale of printed bid proposal documents to prospective bidders, subcontractors, or suppliers (R.S. 48:252 B(4)); and from fees charged for copies of documents provided in response to public records requests (R.S 44:32 B(2)) used to offset administrative costs.
Agency discretion or Federal requirement?	Agency discretion
Describe any budgetary peculiarities.	N/A
Is the Total Request amount for multiple years?	July 1, 2020 to June 30, 2021
Additional information or comments.	N/A
Provide the amount of any indirect costs.	N/A
Any indirect costs funded with other MOF?	There are no indirect costs associated with the fee. The fee only serves as a supplement to defray existing operating expenditures.
Objectives and indicators in the Operational Plan.	N/A
Additional information or comments.	N/A

Statutory Dedications

Form 349 — 273 - Transportation Trust Fund - Federal

	Existing Opera	nting Budget as of 1	get as of 10/01/2019 FY2020-2021 Total Request				FY2021-2022 Projected			
Expenditures	Means of Financing	In-Kind Match	Cash Match	Means of Financing	In-Kind Match	Cash Match	Means of Financing	In-Kind Match	Cash Match	
Salaries	6,208,866	_	_	6,208,866	_	_	6,208,866	_	_	
Other Compensation			_	_	_	_	_		_	
Related Benefits	2,256,919	_	_	2,256,919	_	_	2,256,919	_	_	
TOTAL PERSONAL SERVICES	\$8,465,785	_	_	\$8,465,785	_	_	\$8,465,785	_	_	
Travel	_	_	_	_	_	_	_	_	_	
Operating Services	995,510	_	_	995,510	_	_	995,510	_	_	
Supplies	135,318	_	_	135,318	_	_	135,318	_	_	
TOTAL OPERATING EXPENSES	\$1,130,828	_	_	\$1,130,828	_	_	\$1,130,828	_	_	
PROFESSIONAL SERVICES	\$782,026	_	_	\$782,026	_	_	\$782,026	_	_	
Other Charges	58,983	_	_	58,983	_	_	58,983	_	_	
Debt Service	_	_	_	_	_	_	_	_	_	
Interagency Transfers	<u> </u>	<u>—</u>	_	_	_	_	_	<u>—</u>		
TOTAL OTHER CHARGES	\$58,983	_	_	\$58,983	_	_	\$58,983	_	_	
Acquisitions	_	_	_	_	_	_	_	_	_	
Major Repairs	_	_	_	_	_	_	_	_	_	
TOTAL ACQ. & MAJOR REPAIRS	_	_	_	_	_	_	_	_	_	
TOTAL EXPENDITURES	\$10,437,622	_	_	\$10,437,622	_	_	\$10,437,622	_	_	

Form 349 — 273 - Transportation Trust Fund - Federal

Question	Narrative Response
State the purpose, source and legal citation.	Statutory Dedication - Transportation Trust Fund-Federal Receipts (LA Constitution Article VII, ß27) Reimbursement from the Federal Highway Administration for costs related to federally funded projects, and for administrative expenses on Federal Highway Administration projects.
Agency discretion or Federal requirement?	Federal Requirements
Describe any budgetary peculiarities.	N/A
Is the Total Request amount for multiple years?	July 1, 2020 to June 30, 2021
Additional information or comments.	N/A
Provide the amount of any indirect costs.	N/A
Any indirect costs funded with other MOF?	N/A
Objectives and indicators in the Operational Plan.	N/A
Additional information or comments.	N/A

Form 350 — 273 - Transportation Trust Fund - Regular

	Existing Operating Budget as of 10/01/2019			FY202	FY2020-2021 Total Request			FY2021-2022 Projected			
Expenditures	Means of Financing	In-Kind Match	Cash Match	Means of Financing	In-Kind Match	Cash Match	Means of Financing	In-Kind Match	Cash Match		
Salaries	6,797,727	_	_	7,194,455	_	_	7,194,455	_	_		
Other Compensation	210,877	_	_	210,877	_	_	210,877	_	_		
Related Benefits	5,858,050	_	_	6,038,723	_	_	6,038,723	_	_		
TOTAL PERSONAL SERVICES	\$12,866,654	_	_	\$13,444,055	_	_	\$13,444,055	_	_		
Travel	162,795		_	162,795	_	_	162,795	<u> </u>	_		
Operating Services	46,213	_	_	46,213	_	_	46,213	_	_		
Supplies	283,803	_	_	283,803	_	_	283,803	_	_		
TOTAL OPERATING EXPENSES	\$492,811	_	_	\$492,811	_	_	\$492,811	_	_		
PROFESSIONAL SERVICES	\$4,327,572	_	_	\$3,822,277	_	_	\$3,822,277	_	_		
Other Charges	124,768		_	124,768	_	_	124,768	<u> </u>	_		
Debt Service	_	_	_	_	_	_	_	_	_		
Interagency Transfers	23,657,754	_	_	23,657,754	_	_	23,657,754	_	_		
TOTAL OTHER CHARGES	\$23,782,522	_	_	\$23,782,522	_	_	\$23,782,522	_	_		
Acquisitions	_		_	_	_	_	_	<u> </u>	_		
Major Repairs	_	_	_	_	_	_	_	_	_		
TOTAL ACQ. & MAJOR REPAIRS	_	_	_	_	_	_	_	_	_		
TOTAL EXPENDITURES	\$41,469,559	_	_	\$41,541,665	_	_	\$41,541,665	-	_		

Form 350 — 273 - Transportation Trust Fund - Regular

Question	Narrative Response
State the purpose, source and legal citation.	Statutory Dedication - Transportation Trust Fund-State Receipts (LA Constitution Article VII, ß27) Receipts from taxes levied on gas and special fuels and motor vehicle licenses, fines for violations, fees for permits, and interest earnings. These funds are to be used for the administrative costs of the department.
Agency discretion or Federal requirement?	Agency discretion
Describe any budgetary peculiarities.	N/A
Is the Total Request amount for multiple years?	July 1, 2020 to June 30, 2021
Additional information or comments.	N/A
Provide the amount of any indirect costs.	N/A
Any indirect costs funded with other MOF?	N/A
Objectives and indicators in the Operational Plan.	N/A
Additional information or comments.	N/A

Expenditures by Means of Financing Existing Operating Budget

EXPENDITURES BY MEANS OF FINANCING

Existing Operating Budget

FP		Total Means of Financing By	Total State General	Interagency Transfers Form ID 639	Form ID 974	Form ID 349
Expenditures	Used as a Cash Match	Expenditure	Fund	STATEWIDE MAPPING	MISC COLLECTIONS	TTF - FEDERAL
Salaries		13,006,593	_	_	_	6,208,866
Other Compensation	_	210,877	_		_	_
Related Benefits	_	8,114,969	_	_	_	2,256,919
TOTAL PERSONAL SERVICES	_	\$21,332,439	_	_	_	\$8,465,785
Travel	_	162,795	_	_	_	_
Operating Services	_	1,053,228	_	_	11,505	995,510
Supplies	_	434,121	_	_	15,000	135,318
TOTAL OPERATING EXPENSES	_	\$1,650,144	_	_	\$26,505	\$1,130,828
PROFESSIONAL SERVICES	_	\$5,109,598	_	_	_	\$782,026
Other Charges	_	183,751	_	_	_	58,983
Debt Service	_	_	_	_	_	_
Interagency Transfers	_	24,211,969	_	554,215	_	_
TOTAL OTHER CHARGES	_	\$24,395,720	_	\$554,215	_	\$58,983
Acquisitions	_	_	_	_	_	_
Major Repairs	_	_	_	_	_	_
TOTAL ACQ. & MAJOR REPAIRS	_	_	_	_	_	_
TOTAL EXPENDITURES	_	\$52,487,901	_	\$554,215	\$26,505	\$10,437,622

Expenditures by Means of Financing Existing Operating Budget

Expenditures	Statutory Dedications Form ID 350 TTF - REGULAR
Salaries	6,797,727
Other Compensation	, ,
Related Benefits	210,877
	5,858,050
TOTAL PERSONAL SERVICES	\$12,866,654
Travel	162,795
Operating Services	46,213
Supplies	283,803
TOTAL OPERATING EXPENSES	\$492,811
PROFESSIONAL SERVICES	\$4,327,572
Other Charges	124,768
Debt Service	_
Interagency Transfers	23,657,754
TOTAL OTHER CHARGES	\$23,782,522
Acquisitions	_
Major Repairs	_
TOTAL ACQ. & MAJOR REPAIRS	_
TOTAL EXPENDITURES	\$41,469,559

Expenditures by Means of Financing Total Request

Total Request

Expenditures	Used as a Cash Match	Total Means of Financing By Expenditure	Total State General Fund	Interagency Transfers Form ID 639 STATEWIDE MAPPING	Fees & Self-Generated Form ID 974 MISC COLLECTIONS	Statutory Dedications Form ID 349 TTF - FEDERAL
Salaries	_	13,403,321	_	_	_	6,208,866
Other Compensation	_	210,877	_	_	_	_
Related Benefits	_	8,295,642	_	_	_	2,256,919
TOTAL PERSONAL SERVICES	_	\$21,909,840	_	_	_	\$8,465,785
Travel	_	162,795	_	_	_	_
Operating Services	_	1,053,228	_	_	11,505	995,510
Supplies	_	434,121	_	_	15,000	135,318
TOTAL OPERATING EXPENSES	_	\$1,650,144	_	_	\$26,505	\$1,130,828
PROFESSIONAL SERVICES	_	\$4,604,303	_	_	_	\$782,026
Other Charges	_	183,751	_	_	_	58,983
Debt Service	_	_	_	_	_	_
Interagency Transfers	_	24,211,969	_	554,215	_	_
TOTAL OTHER CHARGES	_	\$24,395,720	_	\$554,215	_	\$58,983
Acquisitions	_	_	_	_	_	_
Major Repairs	_	_	_	_	_	_
TOTAL ACQ. & MAJOR REPAIRS	_	_	_	_	_	_
TOTAL EXPENDITURES	_	\$52,560,007	_	\$554,215	\$26,505	\$10,437,622

Expenditures by Means of Financing Total Request

F	Statutory Dedications Form ID 350
Expenditures	TTF - REGULAR
Salaries	7,194,455
Other Compensation	210,877
Related Benefits	6,038,723
TOTAL PERSONAL SERVICES	\$13,444,055
Travel	162,795
Operating Services	46,213
Supplies	283,803
TOTAL OPERATING EXPENSES	\$492,811
PROFESSIONAL SERVICES	\$3,822,277
Other Charges	124,768
Debt Service	_
Interagency Transfers	23,657,754
TOTAL OTHER CHARGES	\$23,782,522
Acquisitions	_
Major Repairs	_
TOTAL ACQ. & MAJOR REPAIRS	_
TOTAL EXPENDITURES	\$41,541,665

Revenue Collections/Income Interagency Transfers

REVENUE COLLECTIONS/INCOME

Interagency Transfers

003 - Interagency Transfers

Source	Commitment Item	Commitment Item Name	FY2018-2019 Actuals	FY-2020 Estimate	FY2020-2021 Projected	Over/Under Current Y ear Estimate
SOURCE						
STATEWIDE MAPPING	4710059	MR-FROM STATE AGENCY	516,079	554,215	554,215	_
Total Collections/Income			\$516,079	\$554,215	\$554,215	_
ТҮРЕ						
Expenditures Source of Fundin	g Form (BR-6)		516,079	554,215	554,215	_
Total Expenditures, Transfers and	I Carry Forwards to	Next FY	\$516,079	\$554,215	\$554,215	_
Difference in Total Collections/Inc Forwards to Next FY	come and Total Exp	enditures, Transfers and Carry	_	_	_	_

Revenue Collections/Income Fees & Self-Generated

Fees & Self-Generated

002 - Fees & Self-Generated

Source	Commitmen Item	t Commitment Item Name	FY2018-2019 Actuals	FY-2020 Estimate	FY2020-2021 Projected	Over/Under Current Y ear Estimate
SOURCE						
MISC COLLECTIONS	4710029	MR-PRIVATE SOURCES	5,249	26,505	26,505	_
Total Collections/Income			\$5,249	\$26,505	\$26,505	_
ТҮРЕ						
Expenditures Source of Funding	Form (BR-6)		5,249	26,505	26,505	_
Total Expenditures, Transfers and Carry Forwards to Next FY		\$5,249	\$26,505	\$26,505	_	
Difference in Total Collections/Inco Forwards to Next FY	me and Total Exp	enditures, Transfers and Carry	_	_	_	_

Revenue Collections/Income Statutory Dedications

Statutory Dedications

54N - Transportation Trust Fund-Federal

Source	Commitmen Item	t Commitment Item Name	FY2018-2019 Actuals	FY-2020 Estimate	FY2020-2021 Projected	Over/Under Current Y ear Estimate
SOURCE						
TTF - FEDERAL	4830014	INTRAFUND TRANSFER	6,881,839	10,437,622	10,437,622	_
Total Collections/Income			\$6,881,839	\$10,437,622	\$10,437,622	_
TYPE						
Expenditures Source of Funding	g Form (BR-6)		5,061,407	10,437,622	10,437,622	_
Carryover			1,820,432	_	_	_
Total Expenditures, Transfers and	Carry Forwards to	Next FY	\$6,881,839	\$10,437,622	\$10,437,622	_
Difference in Total Collections/Inc Forwards to Next FY	ome and Total Exp	enditures, Transfers and Carry	_	_	_	_

54P - Transportation Trust Fund-Regular

Source	Commitment Item	Commitment Item Name	FY2018-2019 Actuals	FY-2020 Estimate	FY2020-2021 Projected	Over/Under Current Y ear Estimate
SOURCE						
TTF - REGULAR	4830014	INTRAFUND TRANSFER	38,324,197	41,469,559	41,541,665	72,106
Total Collections/Income			\$38,324,197	\$41,469,559	\$41,541,665	\$72,106
ТҮРЕ						
Expenditures Source of Fundin	g Form (BR-6)		38,324,197	41,469,559	41,541,665	72,106
Total Expenditures, Transfers and	l Carry Forwards to	Next FY	\$38,324,197	\$41,469,559	\$41,541,665	\$72,106
Difference in Total Collections/Inc Forwards to Next FY	come and Total Exp	enditures, Transfers and Carry	_	_	_	_

Revenue Collections/Income

Justification of Differences

Justification of Differences

Form 424 — 273 - InterAgency Transfers

Question	Narrative Response
Explain any transfers to other appropriations.	N/A
Break out INA by Source of Funding.	N/A
Additional information or comments.	N/A

Form 425 — 273 - Self Generated

Question	Narrative Response
Explain any transfers to other appropriations.	N/A
Break out INA by Source of Funding.	N/A
Additional information or comments.	N/A

Form 426 — 273 - Statutory Dedications

Question	Narrative Response
Explain any transfers to other appropriations.	N/A
Break out INA by Source of Funding.	N/A
Additional information or comments.	N/A

Schedule of Requested Expenditures 2731 - Office of the Secretary

SCHEDULE OF REQUESTED EXPENDITURES

2731 - Office of the Secretary

Travel

FY2020-2021 Request	Description
8,550	Includes, but not limited to, Louisiana Bar Association dues
35,750	Includes, but not limited to, professional development conferences and annual meetings of various committees.
17,048	Includes, but not limited to, travel for Executive Staff
11,500	Various site reviews for certifications and compliance, travel for legal depositions, etc.
\$72,848	Total Travel

Operating Services

FY2020-2021 Request	Description
52,787	Cell phone service and legal research databases, etc.
99,926	Includes, but not limited to, memberships and subscriptions to various professional organizations and publications
13,000	Includes, but not limited to, news releases regarding transportation projects
10,000	Printing for newsletters, annual reports and brochures by DOTD communications office, etc.
\$175,713	Total Operating Services

Supplies

FY2020-2021 Request	Description
59,067	Includes, but not limited to, general office supplies and displays for road and highway ground breakings
\$59,067	Total Supplies

Professional Services

FY2020-2021 Request	Means of Financing	Description
926,698	Transportation Trust Fund-Regular	
\$926,698		Legal contracts/Expert Witness Services
605,026	Transportation Trust Fund-Federal	
\$605,026		Legal Contracts/Expert Witness Services
410,575	Transportation Trust Fund-Regular	
\$410,575		Legal services for Design/Build projects
50,000	Transportation Trust Fund-Regular	
\$50,000		Media Consulting, Video News Releases and Graphic design services
400,000	Transportation Trust Fund-Regular	
\$400,000		Road Transfer Program
100,000	Transportation Trust Fund-Regular	
\$100,000		Workplace Harassment Training
\$2,492,299	Total Professional Services	

Other Charges

FY2020-2021 Request	Means of Financing	Description
63,751	Transportation Trust Fund-Regular	
\$63,751		Court reporting fees
\$63,751	Total Other Charges	

Interagency Transfers

FY2020-2021 Request	Means of Financing	Receiving Agency	Description
67,767	Transportation Trust Fund-Regular		
\$67,767		OFFICE OF RISK MANAGEMENT	Insurance Premiums
\$67,767			Total Interagency Transfers

2732 - Office of Management and Finance

Travel

FY2020-2021 Request	Description
400	Includes, but not limited to, on-site career recruiting
53,500	Includes, but not limited to, professional development conferences
36,047	Includes, but not limited to, visits to district offices to conduct various training, inspections, and field audits
\$89,947	Total Travel

Operating Services

FY2020-2021 Request	Description	
23,505	Advertisements, not limited to, procurement bids and job openings	
250,000 Includes, but not limited to, maintenance of data processing software		
90,000 Includes, but not limited to, memberships and subscriptions to various professional organizations and publications		
50,000	Includes, but not limited to, Microfilm services	
7,500	Includes, but not limited to, pre-employment physical exams and drug testing	
437,510	Includes, but not limited to, rental services	
19,000	Includes, but not limited to, service award certificates and other items for employee recognition program along with sign language interpreting services for hearing impaired employees	
\$877,515	Total Operating Services	

Supplies

)20-2021 Request	Description
	12,000	Includes, but not limited to, office fixtures
	27,000	Includes, but not limited to, service recognition items and paper supplies for DOTD Headquarters complex
3	336,054	Routine office supplies including, but not limited to, supplies for the department's print shop
\$3	75,054	Total Supplies

Professional Services

FY2020-2021 Request	Means of Financing	Description
85,800	Transportation Trust Fund-Regular	
\$85,800		Accounting/CPA Services
100,000	Transportation Trust Fund-Regular	
\$100,000		Final Audit and Utility Final Audit Consultant
177,000	Transportation Trust Fund-Federal	
\$177,000		Office of Group Benefits Employee Monitoring Report premiums reconciliation
1,749,204	Transportation Trust Fund-Regular	
\$1,749,204		Records management
\$2,112,004	Total Professional Services	

Other Charges

FY2020-2021 Request	Means of Financing	Description
58,983	Transportation Trust Fund-Federal	
61,017	Transportation Trust Fund-Regular	
\$120,000		Court recording fees
\$120,000	Total Other Charges	

Interagency Transfers

FY2020-2021 Request	Means of Financing	Receiving Agency	Description
548,197	Transportation Trust Fund-Regular		
\$548,197		LEGISLATIVE AUDITOR	Audit Services
1,175,144	Transportation Trust Fund-Regular		
\$1,175,144		STATE CIVIL SERVICE	Civil Service Fees
209,254	Transportation Trust Fund-Regular		
\$209,254		STATE CIVIL SERVICE	Comprehensive Public Training Program (CPTP) Fees

Interagency Transfers (continued)

FY2020-2021 Request	Means of Financing	Receiving Agency	Description
101,954	Transportation Trust Fund-Regular		
\$101,954		OFFICE OF RISK MANAGEMENT	Insurance Premiums
12,500	Transportation Trust Fund-Regular		
\$12,500		SECRETARY OF STATE	Microfilm Services
275,628	Transportation Trust Fund-Regular		
\$275,628		DIVISION OF ADMINISTRATION	State Uniform Payroll Services
75,800	Transportation Trust Fund-Regular		
\$75,800		DIVISION OF ADMINISTRATION	Statewide Mail Service
177,514	Transportation Trust Fund-Regular		
\$177,514		DOA-OFFICE OF ST PROCUREMENT	Statewide Procurement Services
554,215	Interagency Transfers		
21,013,996	Transportation Trust Fund-Regular		
\$21,568,211		DOA-OFFICE OF TECHNOLOGY SVCS	Technology Services
\$24,144,202			Total Interagency Transfers

Continuation Budget Adjustments

Agency Summary Statement Total Agency

AGENCY SUMMARY STATEMENT

Total Agency

Means of Financing

Danish dian	Existing Operating Budget					2.1	FY2020-2021 Requested
Description	as of 10/01/2019	Non-Recurring	Inflation	Compulsory	Workload	Other	Continuation Level
STATE GENERAL FUND (Direct)	_	_	_	_	_	_	_
STATE GENERAL FUND BY:	_	_	_	_	_	_	_
INTERAGENCY TRANSFERS	554,215	_	_	_	_	_	554,215
FEES & SELF-GENERATED	26,505	_	_	_	_	_	26,505
STATUTORY DEDICATIONS	51,907,181	(505,295)	_	397,715	_	_	51,799,601
FEDERAL FUNDS	<u> </u>	<u>—</u>		_	<u> </u>	_	_
TOTAL MEANS OF FINANCING	\$52,487,901	\$(505,295)	_	\$397,715	_	_	\$52,380,321

Agency Summary Statement Total Agency

Fees and Self-Generated

Description	Existing Operating Budget as of 10/01/2019	Non-Recurring	Inflation	Compulsory	Workload	Other	FY2020-2021 Requested Continuation Level
Fees & Self-Generated	26,505	_	_	_	_	_	26,505
Total:	\$26,505	_	_	_	_	_	\$26,505

Statutory Dedications

Description	Existing Operating Budget as of 10/01/2019	Non-Recurring	Inflation	Compulsory	Workload	Other	FY2020-2021 Requested Continuation Level
Transportation Trust Fund- Federal	10,437,622	_	_	_	_	_	10,437,622
Transportation Trust Fund- Regular	41,469,559	(505,295)	_	397,715	_	_	41,361,979
Total:	\$51,907,181	\$(505,295)	_	\$397,715	_	_	\$51,799,601

Agency Summary Statement Total Agency

Expenditures and Positions

Description	Existing Operating Budget as of 10/01/2019	Non-Recurring	Inflation	Compulsory	Workload	Other	FY2020-2021 Requested Continuation Level
Salaries	13,006,593	_	_	282,669	_	_	13,289,262
Other Compensation	210,877	_	_	_	_	_	210,877
Related Benefits	8,114,969	_	_	115,046	_	_	8,230,015
TOTAL PERSONAL SERVICES	\$21,332,439	_	_	\$397,715	_	_	\$21,730,154
Travel	162,795	_	_	_	_	_	162,795
Operating Services	1,053,228	_	_	_	_	_	1,053,228
Supplies	434,121	_	_	_	_	_	434,121
TOTAL OPERATING EXPENSES	\$1,650,144	_	-	-	-	_	\$1,650,144
PROFESSIONAL SERVICES	\$5,109,598	\$(505,295)	_	_	_	_	\$4,604,303
Other Charges	183,751	_	_	_	_	_	183,751
Debt Service	_	_	_	_	_	_	_
Interagency Transfers	24,211,969	_	_	_	_	_	24,211,969
TOTAL OTHER CHARGES	\$24,395,720	_	_	_	_	_	\$24,395,720
Acquisitions	_	_	_	_	_	_	_
Major Repairs	_	_	_	_	_	_	_
TOTAL ACQ. & MAJOR REPAIRS	_	_	_	_	_	_	_
TOTAL EXPENDITURES	\$52,487,901	\$(505,295)		\$397,715	-	_	\$52,380,321
Classified	186	_	_	_	_	_	186
Unclassified	10	_	_	_	_	_	10
TOTAL AUTHORIZED T.O. POSITIONS	196	_	_	_	_	_	196
TOTAL AUTHORIZED OTHER CHARGES POSITIONS	_	_	_	_	_	_	_
TOTAL NON-T.O. FTE POSITIONS	_	_	_	_	_	_	_

Total Agency Request Type: NON-RECUR

CONTINUATION BUDGET ADJUSTMENTS - SUMMARIZED

Form 471 — Non-recurr Carryforwards

Means of Financing

	Amount
STATE GENERAL FUND (Direct)	_
STATE GENERAL FUND BY:	_
INTERAGENCY TRANSFERS	_
FEES & SELF-GENERATED	_
STATUTORY DEDICATIONS	(505,295)
FEDERAL FUNDS	_
TOTAL MEANS OF FINANCING	\$(505,295)

Expenditures

	Amount
Salaries	_
Other Compensation	_
Related Benefits	_
TOTAL PERSONAL SERVICES	_
Travel	_
Operating Services	_
Supplies	_
TOTAL OPERATING EXPENSES	_
PROFESSIONAL SERVICES	\$(505,295)
Other Charges	_
Debt Service	_
Interagency Transfers	<u> </u>
TOTAL OTHER CHARGES	_
Acquisitions	_
Major Repairs	_
TOTAL ACQ. & MAJOR REPAIRS	_
TOTAL EXPENDITURES	\$(505,295)

	FTE
Classified	_
Unclassified	_
TOTAL AUTHORIZED T.O. FTE POSITIONS	_
TOTAL AUTHORIZED OTHER CHARGES POSITIONS	_
TOTAL NON-T.O. FTE POSITIONS	_

Form 500 — Standard Inflation 2.11% Means of Financing

	Amount
STATE GENERAL FUND (Direct)	_
STATE GENERAL FUND BY:	_
INTERAGENCY TRANSFERS	_
FEES & SELF-GENERATED	560
STATUTORY DEDICATIONS	131,413
FEDERAL FUNDS	_
TOTAL MEANS OF FINANCING	\$131,973

Expenditures

	Amount
Salaries	_
Other Compensation	_
Related Benefits	_
TOTAL PERSONAL SERVICES	_
Travel	3,435
Operating Services	22,225
Supplies	9,163
TOTAL OPERATING EXPENSES	\$34,823
PROFESSIONAL SERVICES	\$97,150
Other Charges	_
Debt Service	_
Interagency Transfers	_
TOTAL OTHER CHARGES	_
Acquisitions	_
Major Repairs	_
TOTAL ACQ. & MAJOR REPAIRS	_
TOTAL EXPENDITURES	\$131,973

	FTE
Classified	_
Unclassified	_
TOTAL AUTHORIZED T.O. FTE POSITIONS	_
TOTAL AUTHORIZED OTHER CHARGES POSITIONS	_
TOTAL NON-T.O. FTE POSITIONS	_

Form 643 — DOTD Inflation Reversal Means of Financing

	Amount
STATE GENERAL FUND (Direct)	
STATE GENERAL FUND BY:	_
INTERAGENCY TRANSFERS	_
FEES & SELF-GENERATED	(560)
STATUTORY DEDICATIONS	(131,413)
FEDERAL FUNDS	_
TOTAL MEANS OF FINANCING	\$(131,973)

Expenditures

	Amount
Salaries	_
Other Compensation	_
Related Benefits	_
TOTAL PERSONAL SERVICES	_
Travel	(3,435)
Operating Services	(22,225)
Supplies	(9,163)
TOTAL OPERATING EXPENSES	\$(34,823)
PROFESSIONAL SERVICES	\$(97,150)
Other Charges	_
Debt Service	_
Interagency Transfers	_
TOTAL OTHER CHARGES	_
Acquisitions	_
Major Repairs	_
TOTAL ACQ. & MAJOR REPAIRS	_
TOTAL EXPENDITURES	\$(131,973)

	FTE
Classified	_
Unclassified	_
TOTAL AUTHORIZED T.O. FTE POSITIONS	_
TOTAL AUTHORIZED OTHER CHARGES POSITIONS	_
TOTAL NON-T.O. FTE POSITIONS	_

Form 529 — Agency 273 Market Rate Adjustment Means of Financing

	Amount
STATE GENERAL FUND (Direct)	_
STATE GENERAL FUND BY:	_
INTERAGENCY TRANSFERS	_
FEES & SELF-GENERATED	_
STATUTORY DEDICATIONS	393,422
FEDERAL FUNDS	_
TOTAL MEANS OF FINANCING	\$393,422

Expenditures

	Amount
Salaries	279,618
Other Compensation	_
Related Benefits	113,804
TOTAL PERSONAL SERVICES	\$393,422
Travel	_
Operating Services	_
Supplies	_
TOTAL OPERATING EXPENSES	_
PROFESSIONAL SERVICES	_
Other Charges	_
Debt Service	_
Interagency Transfers	_
TOTAL OTHER CHARGES	_
Acquisitions	_
Major Repairs	_
TOTAL ACQ. & MAJOR REPAIRS	_
TOTAL EXPENDITURES	\$393,422

	FTE
Classified	_
Unclassified	_
TOTAL AUTHORIZED T.O. FTE POSITIONS	_
TOTAL AUTHORIZED OTHER CHARGES POSITIONS	_
TOTAL NON-T.O. FTE POSITIONS	_

Form 583 — Agency 273 CPG Adjustment Means of Financing

	Amount
STATE GENERAL FUND (Direct)	_
STATE GENERAL FUND BY:	_
INTERAGENCY TRANSFERS	_
FEES & SELF-GENERATED	_
STATUTORY DEDICATIONS	4,293
FEDERAL FUNDS	_
TOTAL MEANS OF FINANCING	\$4,293

Expenditures

	Amount
Salaries	3,051
Other Compensation	_
Related Benefits	1,242
TOTAL PERSONAL SERVICES	\$4,293
Travel	_
Operating Services	_
Supplies	_
TOTAL OPERATING EXPENSES	_
PROFESSIONAL SERVICES	_
Other Charges	_
Debt Service	_
Interagency Transfers	_
TOTAL OTHER CHARGES	_
Acquisitions	_
Major Repairs	_
TOTAL ACQ. & MAJOR REPAIRS	_
TOTAL EXPENDITURES	\$4,293

	FTE
Classified	_
Unclassified	_
TOTAL AUTHORIZED T.O. FTE POSITIONS	_
TOTAL AUTHORIZED OTHER CHARGES POSITIONS	_
TOTAL NON-T.O. FTE POSITIONS	_

Program Summary Statement 2731 - Office of the Secretary

PROGRAM SUMMARY STATEMENT

2731 - Office of the Secretary

Means of Financing

Description	Existing Operating Budget as of 10/01/2019	Non-Recurring	Inflation	Compulsory	Workload	Other	FY2020-2021 Requested Continuation Level
STATE GENERAL FUND (Direct)	_	<u> </u>	_	_	_	_	_
STATE GENERAL FUND BY:	_	_	_	_	_	_	_
INTERAGENCY TRANSFERS	_	_	_	_	_	_	_
FEES & SELF-GENERATED	_	_	_	_		_	_
STATUTORY DEDICATIONS	10,578,986	_	_	128,076	_	_	10,707,062
FEDERAL FUNDS	_	_	_	_	_	_	_
TOTAL MEANS OF FINANCING	\$10,578,986	_	_	\$128,076	_	_	\$10,707,062

Program Summary Statement 2731 - Office of the Secretary

Statutory Dedications

Description	Existing Operating Budget as of 10/01/2019	Non-Recurring	Inflation	Compulsory	Workload	Other	FY2020-2021 Requested Continuation Level
Transportation Trust Fund- Federal	2,039,614	_	_	_	_	_	2,039,614
Transportation Trust Fund- Regular	8,539,372	_	_	128,076	_	_	8,667,448
Total:	\$10,578,986	_	_	\$128,076	_	_	\$10,707,062

Program Summary Statement 2731 - Office of the Secretary

Expenditures and Positions

Description	Existing Operating Budget as of 10/01/2019	Non-Recurring	Inflation	Compulsory	Workload	Other	FY2020-2021 Requested Continuation Level
Salaries	4,649,114	_	_	91,028	_	_	4,740,142
Other Compensation	145,117	_	_	_	_	_	145,117
Related Benefits	2,853,310	_	_	37,048	_	_	2,890,358
TOTAL PERSONAL SERVICES	\$7,647,541	_	_	\$128,076	_	_	\$7,775,617
Travel	72,848	_	_	_	_	_	72,848
Operating Services	175,713	_	_	_	_	_	175,713
Supplies	59,067	_	_	_	_	_	59,067
TOTAL OPERATING EXPENSES	\$307,628	_	_	_	-	_	\$307,628
PROFESSIONAL SERVICES	\$2,492,299	_	_	_	_	_	\$2,492,299
Other Charges	63,751	_	_	_	_	_	63,751
Debt Service	_	_	_	_	_	_	_
Interagency Transfers	67,767	_		_	_	_	67,767
TOTAL OTHER CHARGES	\$131,518	_	_	_	_	_	\$131,518
Acquisitions	_	_	_	_	_	_	_
Major Repairs	_	_	_	_	_	_	_
TOTAL ACQ. & MAJOR REPAIRS	_	_	_	_	_	_	_
TOTAL EXPENDITURES	\$10,578,986	_	_	\$128,076	_	_	\$10,707,062
Classified	60	_	_	_	_	_	60
Unclassified	9	_	_	_	_	_	9
TOTAL AUTHORIZED T.O. POSITIONS	69	_	_	_	_	_	69
TOTAL AUTHORIZED OTHER CHARGES POSITIONS	_	_	_	_	_	_	_
TOTAL NON-T.O. FTE POSITIONS	_	_	_	_	_	_	_

2732 - Office of Management and Finance

Means of Financing

Description	Existing Operating Budget as of 10/01/2019	Non-Recurring	Inflation	Compulsory	Workload	Other	FY2020-2021 Requested Continuation Level
STATE GENERAL FUND (Direct)	<u></u>						
STATE GENERAL FUND BY:	<u> </u>	<u> </u>	_	_	_	_	_
INTERAGENCY TRANSFERS	554,215	_	_	_	_	_	554,215
FEES & SELF-GENERATED	26,505	_	_	_	_	_	26,505
STATUTORY DEDICATIONS	41,328,195	(505,295)	_	269,639	_	_	41,092,539
FEDERAL FUNDS	_	_	_	_	_	_	_
TOTAL MEANS OF FINANCING	\$41,908,915	\$(505,295)	_	\$269,639	_	_	\$41,673,259

Fees and Self-Generated

Description	Existing Operating Budget as of 10/01/2019	Non-Recurring	Inflation	Compulsory	Workload	Other	FY2020-2021 Requested Continuation Level
Fees & Self-Generated	26,505	<u> </u>	_	_	_	_	26,505
Total:	\$26,505	_	_	_	_	_	\$26,505

Statutory Dedications

Description	Existing Operating Budget as of 10/01/2019	Non-Recurring	Inflation	Compulsory	Workload	Other	FY2020-2021 Requested Continuation Level
Transportation Trust Fund- Federal	8,398,008	_	_	_	_	_	8,398,008
Transportation Trust Fund- Regular	32,930,187	(505,295)	_	269,639	_	_	32,694,531
Total:	\$41,328,195	\$(505,295)	_	\$269,639	_	_	\$41,092,539

Expenditures and Positions

Description	Existing Operating Budget as of 10/01/2019	Non-Recurring	Inflation	Compulsory	Workload	Other	FY2020-2021 Requested Continuation Level
Salaries	8,357,479	_	_	191,641	_	_	8,549,120
Other Compensation	65,760	_	_	_	_	_	65,760
Related Benefits	5,261,659	_	_	77,998	_	_	5,339,657
TOTAL PERSONAL SERVICES	\$13,684,898	_	_	\$269,639	_	_	\$13,954,537
Travel	89,947	_	_	_	_	_	89,947
Operating Services	877,515	_	_	_	_	_	877,515
Supplies	375,054	_	_	_	_	_	375,054
TOTAL OPERATING EXPENSES	\$1,342,516	_	_	_	-	_	\$1,342,516
PROFESSIONAL SERVICES	\$2,617,299	\$(505,295)	_	_	_	_	\$2,112,004
Other Charges	120,000	_	_	_	_	_	120,000
Debt Service	_	_	_	_	_	_	_
Interagency Transfers	24,144,202	_	_	_	_	_	24,144,202
TOTAL OTHER CHARGES	\$24,264,202	_	_	_	_	_	\$24,264,202
Acquisitions	_	_	_	_	_	_	_
Major Repairs	_	_	_	_	_	_	_
TOTAL ACQ. & MAJOR REPAIRS	_	_	_	_	_	_	_
TOTAL EXPENDITURES	\$41,908,915	\$(505,295)	_	\$269,639	_	_	\$41,673,259
Classified	126	_	_	_	_	_	126
Unclassified	1	_	_	_	_	_	1
TOTAL AUTHORIZED T.O. POSITIONS	127	_	_	_	_	_	127
TOTAL AUTHORIZED OTHER CHARGES POSITIONS	_	_	_	_	_	_	_
TOTAL NON-T.O. FTE POSITIONS	_	_	_	_	_	_	_

CONTINUATION BUDGET ADJUSTMENTS - BY PROGRAM

Form 471 — Non-recurr Carryforwards

2732 - Office of Management and Finance

Means of Financing

	Amount
STATE GENERAL FUND (Direct)	_
STATE GENERAL FUND BY:	_
INTERAGENCY TRANSFERS	_
FEES & SELF-GENERATED	_
STATUTORY DEDICATIONS	(505,295)
FEDERAL FUNDS	_
TOTAL MEANS OF FINANCING	\$(505,295)

Expenditures

	Amount
Salaries	_
Other Compensation	_
Related Benefits	_
TOTAL PERSONAL SERVICES	_
Travel	_
Operating Services	_
Supplies	_
TOTAL OPERATING EXPENSES	_
PROFESSIONAL SERVICES	\$(505,295)
Other Charges	_
Debt Service	_
Interagency Transfers	_
TOTAL OTHER CHARGES	_
Acquisitions	_
Major Repairs	_
TOTAL ACQ. & MAJOR REPAIRS	_
TOTAL EXPENDITURES	\$(505,295)

Positions

	FTE
Classified	_
Unclassified	_
TOTAL AUTHORIZED T.O. FTE POSITIONS	_
TOTAL AUTHORIZED OTHER CHARGES POSITIONS	_
TOTAL NON-T.O. FTE POSITIONS	_

	Amount
Transportation Trust Fund-Regular	(505,295)
Total:	\$(505,295)

Supporting Detail

Means of Financing

Description	Amount
Transportation Trust Fund-Regular	(505,295)
Total:	\$(505,295)

Professional Services

Commitment item	Name	Amount
5510003	PROF SERV-MGT CONSUL	(505,295)
Total:		\$(505,295)

Form 500 — Standard Inflation 2.11%

2731 - Office of the Secretary

Means of Financing

	Amount
STATE GENERAL FUND (Direct)	_
STATE GENERAL FUND BY:	_
INTERAGENCY TRANSFERS	_
FEES & SELF-GENERATED	_
STATUTORY DEDICATIONS	59,079
FEDERAL FUNDS	_
TOTAL MEANS OF FINANCING	\$59,079

Expenditures

	Amount
Salaries	_
Other Compensation	_
Related Benefits	_
TOTAL PERSONAL SERVICES	_
Travel	1,537
Operating Services	3,708
Supplies	1,247
TOTAL OPERATING EXPENSES	\$6,492
PROFESSIONAL SERVICES	\$52,587
Other Charges	_
Debt Service	_
Interagency Transfers	_
TOTAL OTHER CHARGES	_
Acquisitions	_
Major Repairs	_
TOTAL ACQ. & MAJOR REPAIRS	_
TOTAL EXPENDITURES	\$59,079

Positions

	FTE
Classified	_
Unclassified	_
TOTAL AUTHORIZED T.O. FTE POSITIONS	_
TOTAL AUTHORIZED OTHER CHARGES POSITIONS	_
TOTAL NON-T.O. FTE POSITIONS	_

	Amount
Transportation Trust Fund-Federal	15,583
Transportation Trust Fund-Regular	43,496
Total:	\$59,079

Supporting Detail Means of Financing

Description	Amount
Transportation Trust Fund-Federal	15,583
Transportation Trust Fund-Regular	43,496
Total:	\$59,079

Travel

Commitment item	Name	Amount
5210020	IN-STATE TRAV-FIELD	1,347
5210060	OUT-OF-STTRV-FIELD	127
5210110	CONFERENCE REG FEES	63
Total:		\$1,537

Operating Services

Commitment item	Name	Amount
5310001	SERV-ADVERTISING	274
5310005	SERV-PRINTING	211
5310010	SERV-DUES & OTHER	2,109
5350002	UTIL-DATA LINE/CIRCT	987
5350004	UTIL-TELEPHONE SERV	127
Total:		\$3,708

Supplies

Commitment item	Name	Amount
5410001	SUP-OFFICE SUPPLIES	1,247
Total:		\$1,247

Professional Services

Commitment item	Name	Amount
5510001	PROF SERV-ACCT/AUDIT	12,766
5510003	PROF SERV-MGT CONSUL	633
5510004	PROF SERV-ENG/ARCHIT	9,648

Professional Services (continued)

Commitment item	Name	Amount
5510005	PROF SERV-LEGAL	26,375
5510400	PROF SERV-OTHER	3,165
Total:		\$52,587

2732 - Office of Management and Finance

Means of Financing

	Amount
STATE GENERAL FUND (Direct)	_
STATE GENERAL FUND BY:	_
INTERAGENCY TRANSFERS	_
FEES & SELF-GENERATED	560
STATUTORY DEDICATIONS	72,334
FEDERAL FUNDS	_
TOTAL MEANS OF FINANCING	\$72,894

Expenditures

	Amount
Salaries	_
Other Compensation	_
Related Benefits	_
TOTAL PERSONAL SERVICES	_
Travel	1,898
Operating Services	18,517
Supplies	7,916
TOTAL OPERATING EXPENSES	\$28,331
PROFESSIONAL SERVICES	\$44,563
Other Charges	_
Debt Service	_
Interagency Transfers	_
TOTAL OTHER CHARGES	_
Acquisitions	_
Major Repairs	_
TOTAL ACQ. & MAJOR REPAIRS	_
TOTAL EXPENDITURES	\$72,894

Positions

	FTE
Classified	_
Unclassified	_
TOTAL AUTHORIZED T.O. FTE POSITIONS	_
TOTAL AUTHORIZED OTHER CHARGES POSITIONS	_
TOTAL NON-T.O. FTE POSITIONS	_

Fees and Self-Generated

	Amount
Fees & Self-Generated	560
Total:	\$560

	Amount
Transportation Trust Fund-Federal	24,779
Transportation Trust Fund-Regular	47,555
Total:	\$72,334

Supporting Detail Means of Financing

Description	Amount
Fees & Self-Generated	560
Transportation Trust Fund-Federal	24,779
Transportation Trust Fund-Regular	47,555
Total:	\$72,894

Travel

Commitment item	Name	Amount
5210020	IN-STATE TRAV-FIELD	959
5210055	OUT-OF-STTRV-CONF	739
5210060	OUT-OF-STTRV-FIELD	116
5210110	CONFERENCE REG FEES	21
5210115	CERTIFICATION FEES	63
Total:		\$1,898

Operating Services

Commitment item	Name	Amount
5310001	SERV-ADVERTISING	496
5310005	SERV-PRINTING	1,055
5310010	SERV-DUES & OTHER	883
5310011	SERV-SUBSCRIPTIONS	596
5310013	SERV-LAB FEES	158
5310030	SERV-ADMIN FEES	1,530
5310400	SERV-MISC	84
5330016	MAINT-DATA PROC EQP	5,275
5340020	RENT-EQUIPMENT	8,440
Total:		\$18,517

Supplies

Commitment item	Name	Amount
5410001	SUP-OFFICE SUPPLIES	7,092
5410009	SUP-EDUCATION & REC	106
5410016	SUP-BLD	106
5410032	SUP-REP/MNT SUP-OTHR	148
5410510	SUP-CONS INV TRAD-IM	464
Total:		\$7,916

Professional Services

Commitment item	Name	Amount
5510001	PROF SERV-ACCT/AUDIT	9,305
5510003	PROF SERV-MGT CONSUL	35,258
Total:		\$44,563

Form 643 — DOTD Inflation Reversal

2731 - Office of the Secretary

Means of Financing

	Amount
STATE GENERAL FUND (Direct)	_
STATE GENERAL FUND BY:	_
INTERAGENCY TRANSFERS	_
FEES & SELF-GENERATED	_
STATUTORY DEDICATIONS	(59,079)
FEDERAL FUNDS	_
TOTAL MEANS OF FINANCING	\$(59,079)

Expenditures

	Amount
Salaries	_
Other Compensation	_
Related Benefits	_
TOTAL PERSONAL SERVICES	_
Travel	(1,537)
Operating Services	(3,708)
Supplies	(1,247)
TOTAL OPERATING EXPENSES	\$(6,492)
PROFESSIONAL SERVICES	\$(52,587)
Other Charges	_
Debt Service	_
Interagency Transfers	_
TOTAL OTHER CHARGES	_
Acquisitions	_
Major Repairs	_
TOTAL ACQ. & MAJOR REPAIRS	_
TOTAL EXPENDITURES	\$(59,079)

Positions

	FTE
Classified	_
Unclassified	_
TOTAL AUTHORIZED T.O. FTE POSITIONS	_
TOTAL AUTHORIZED OTHER CHARGES POSITIONS	_
TOTAL NON-T.O. FTE POSITIONS	_

	Amount
Transportation Trust Fund-Federal	(15,583)
Transportation Trust Fund-Regular	(43,496)
Total:	\$(59,079)

Supporting Detail Means of Financing

Description	Amount
Transportation Trust Fund-Federal	(15,583)
Transportation Trust Fund-Regular	(43,496)
Total:	\$(59,079)

Travel

Commitment item	Name	Amount
5210020	IN-STATE TRAV-FIELD	(1,347)
5210060	OUT-OF-STTRV-FIELD	(127)
5210110	CONFERENCE REG FEES	(63)
Total:		\$(1,537)

Operating Services

Commitment item	Name	Amount
5310001	SERV-ADVERTISING	(274)
5310005	SERV-PRINTING	(211)
5310010	SERV-DUES & OTHER	(2,109)
5350002	UTIL-DATA LINE/CIRCT	(987)
5350004	UTIL-TELEPHONE SERV	(127)
Total:		\$(3,708)

Supplies

Commitment item	Name	Amount
5410001	SUP-OFFICE SUPPLIES	(1,247)
Total:		\$(1,247)

Professional Services

Commitment item	Name	Amount
5510001	PROF SERV-ACCT/AUDIT	(12,766)
5510003	PROF SERV-MGT CONSUL	(633)
5510004	PROF SERV-ENG/ARCHIT	(9,648)

Professional Services (continued)

Commitment item	Name	Amount
5510005	PROF SERV-LEGAL	(26,375)
5510400	PROF SERV-OTHER	(3,165)
Total:		\$(52,587)

2732 - Office of Management and Finance

Means of Financing

	Amount
STATE GENERAL FUND (Direct)	_
STATE GENERAL FUND BY:	<u> </u>
INTERAGENCY TRANSFERS	_
FEES & SELF-GENERATED	(560)
STATUTORY DEDICATIONS	(72,334)
FEDERAL FUNDS	_
TOTAL MEANS OF FINANCING	\$(72,894)

Expenditures

	Amount
Salaries	
Other Compensation	
Related Benefits	_
TOTAL PERSONAL SERVICES	_
Travel	(1,898)
Operating Services	(18,517)
Supplies	(7,916)
TOTAL OPERATING EXPENSES	\$(28,331)
PROFESSIONAL SERVICES	\$(44,563)
Other Charges	_
Debt Service	_
Interagency Transfers	
TOTAL OTHER CHARGES	_
Acquisitions	_
Major Repairs	_
TOTAL ACQ. & MAJOR REPAIRS	_
TOTAL EXPENDITURES	\$(72,894)

Positions

	FTE
Classified	_
Unclassified	_
TOTAL AUTHORIZED T.O. FTE POSITIONS	_
TOTAL AUTHORIZED OTHER CHARGES POSITIONS	_
TOTAL NON-T.O. FTE POSITIONS	_

Fees and Self-Generated

	Amount
Fees & Self-Generated	(560)
Total:	\$(560)

	Amount
Transportation Trust Fund-Federal	(24,779)
Transportation Trust Fund-Regular	(47,555)
Total:	\$(72,334)

Supporting Detail Means of Financing

Description	Amount
Fees & Self-Generated	(560)
Transportation Trust Fund-Federal	(24,779)
Transportation Trust Fund-Regular	(47,555)
Total:	\$(72,894)

Travel

Commitment item	Name	Amount
5210020	IN-STATE TRAV-FIELD	(959)
5210055	OUT-OF-STTRV-CONF	(739)
5210060	OUT-OF-STTRV-FIELD	(116)
5210110	CONFERENCE REG FEES	(21)
5210115	CERTIFICATION FEES	(63)
Total:		\$(1,898)

Operating Services

Commitment item	Name	Amount
5310001	SERV-ADVERTISING	(496)
5310005	SERV-PRINTING	(1,055)
5310010	SERV-DUES & OTHER	(883)
5310011	SERV-SUBSCRIPTIONS	(596)
5310013	SERV-LAB FEES	(158)
5310030	SERV-ADMIN FEES	(1,530)
5310400	SERV-MISC	(84)
5330016	MAINT-DATA PROC EQP	(5,275)
5340020	RENT-EQUIPMENT	(8,440)
Total:		\$(18,517)

Supplies

• •		
Commitment item	Name	Amount
5410001	SUP-OFFICE SUPPLIES	(7,092)
5410009	SUP-EDUCATION & REC	(106)
5410016	SUP-BLD	(106)
5410032	SUP-REP/MNT SUP-OTHR	(148)
5410510	SUP-CONS INV TRAD-IM	(464)
Total:		\$(7,916)

Professional Services

Commitment item	Name	Amount
5510001	PROF SERV-ACCT/AUDIT	(9,305)
5510003	PROF SERV-MGT CONSUL	(35,258)
Total:		\$(44,563)

Form 529 — Agency 273 Market Rate Adjustment

2731 - Office of the Secretary

MEANS OF FINANCING

	Amount
STATE GENERAL FUND (Direct)	_
STATE GENERAL FUND BY:	_
INTERAGENCY TRANSFERS	_
FEES & SELF-GENERATED	_
STATUTORY DEDICATIONS	128,076
FEDERAL FUNDS	_
TOTAL MEANS OF FINANCING	\$128,076

EXPENDITURES

	Amount
Salaries	91,028
Other Compensation	_
Related Benefits	37,048
TOTAL PERSONAL SERVICES	\$128,076
Travel	_
Operating Services	_
Supplies	_
TOTAL OPERATING EXPENSES	_
PROFESSIONAL SERVICES	_
Other Charges	_
Debt Service	_
Interagency Transfers	_
TOTAL OTHER CHARGES	_
Acquisitions	_
Major Repairs	_
TOTAL ACQ. & MAJOR REPAIRS	_
TOTAL EXPENDITURES	\$128,076

AUTHORIZED POSITIONS

	FTE
Classified	_
Unclassified	_
TOTAL AUTHORIZED T.O. FTE POSITIONS	_
TOTAL AUTHORIZED OTHER CHARGES POSITIONS	_
TOTAL NON-T.O. FTE POSITIONS	_

	Amount
Transportation Trust Fund-Regular	128,076
Total:	\$128,076

2732 - Office of Management and Finance

MEANS OF FINANCING

	Amount
STATE GENERAL FUND (Direct)	_
STATE GENERAL FUND BY:	_
INTERAGENCY TRANSFERS	_
FEES & SELF-GENERATED	_
STATUTORY DEDICATIONS	265,346
FEDERAL FUNDS	_
TOTAL MEANS OF FINANCING	\$265,346

EXPENDITURES

	Amount
Salaries	188,590
Other Compensation	_
Related Benefits	76,756
TOTAL PERSONAL SERVICES	\$265,346
Travel	_
Operating Services	_
Supplies	_
TOTAL OPERATING EXPENSES	_
PROFESSIONAL SERVICES	_
Other Charges	_
Debt Service	_
Interagency Transfers	_
TOTAL OTHER CHARGES	_
Acquisitions	_
Major Repairs	_
TOTAL ACQ. & MAJOR REPAIRS	_
TOTAL EXPENDITURES	\$265,346

AUTHORIZED POSITIONS

	FTE
Classified	_
Unclassified	_
TOTAL AUTHORIZED T.O. FTE POSITIONS	_
TOTAL AUTHORIZED OTHER CHARGES POSITIONS	_
TOTAL NON-T.O. FTE POSITIONS	_

	Amount
Transportation Trust Fund-Regular	265,346
Total:	\$265,346

Question	Narrative Response
Explain the need for this request.	This adjustment reflects next year's market rate adjustments and related benefits for unclassified positions as mandated by Civil Service Rule 6.32. The PEP worksheet details the computations used for determining these cost.
Cite performance indicators for the adjustment.	N/A
What would the impact be if this is not funded?	If the market rate adjustments are not funded, the Agency will not be in compliance with Civil Service Rule 6.32.
Is revenue a fixed amount or can it be adjusted?	TTF Reg is adjustable.
Is the expenditure of these revenues restricted?	No restrictions.
Additional information or comments.	

Form 583 — Agency 273 CPG Adjustment

2732 - Office of Management and Finance

MEANS OF FINANCING

	Amount
STATE GENERAL FUND (Direct)	_
STATE GENERAL FUND BY:	_
INTERAGENCY TRANSFERS	_
FEES & SELF-GENERATED	_
STATUTORY DEDICATIONS	4,293
FEDERAL FUNDS	_
TOTAL MEANS OF FINANCING	\$4,293

EXPENDITURES

	Amount
Salaries	3,051
Other Compensation	_
Related Benefits	1,242
TOTAL PERSONAL SERVICES	\$4,293
Travel	_
Operating Services	_
Supplies	_
TOTAL OPERATING EXPENSES	_
PROFESSIONAL SERVICES	_
Other Charges	_
Debt Service	_
Interagency Transfers	_
TOTAL OTHER CHARGES	_
Acquisitions	_
Major Repairs	_
TOTAL ACQ. & MAJOR REPAIRS	_
TOTAL EXPENDITURES	\$4,293

AUTHORIZED POSITIONS

	FTE
Classified	_
Unclassified	_
TOTAL AUTHORIZED T.O. FTE POSITIONS	_
TOTAL AUTHORIZED OTHER CHARGES POSITIONS	_
TOTAL NON-T.O. FTE POSITIONS	_

	Amount
Transportation Trust Fund-Regular	4,293
Total:	\$4,293

Question	Narrative Response
Explain the need for this request.	This adjustment reflects next year's CPG adjustments and related benefits for unclassified positions as mandated by Civil Service Rule 6.32. The PEP worksheet details the computations used for determining these cost.
Cite performance indicators for the adjustment.	N/A
What would the impact be if this is not funded?	If the CPG adjustments are not funded, the Agency will not be in compliance with Civil Service Rule 6.32.
Is revenue a fixed amount or can it be adjusted?	TTF Reg is adjustable.
Is the expenditure of these revenues restricted?	No restrictions.
Additional information or comments.	

Technical and Other Adjustments

AGENCY SUMMARY STATEMENT

Total Agency

Means of Financing	Existing Operating Budget as of 10/01/2019	FY2020-2021 Requested Continuation Adjustment	FY2020-2021 Requested in this Adjustment Package	FY2020-2021 Requested Realignment
STATE GENERAL FUND (Direct)	_	_	_	_
STATE GENERAL FUND BY:	_	_	_	_
INTERAGENCY TRANSFERS	554,215	_	_	554,215
FEES & SELF-GENERATED	26,505	_	_	26,505
STATUTORY DEDICATIONS	51,907,181	(107,580)	179,686	51,979,287
FEDERAL FUNDS	_	_	_	_
TOTAL MEANS OF FINANCING	\$52,487,901	\$(107,580)	\$179,686	\$52,560,007
Salaries	13,006,593	282,669	114,059	13,403,321
Other Compensation	210,877	_	_	210,877
Related Benefits	8,114,969	115,046	65,627	8,295,642
TOTAL PERSONAL SERVICES	\$21,332,439	\$397,715	\$179,686	\$21,909,840
Travel	162,795	_	_	162,795
Operating Services	1,053,228	_	_	1,053,228
Supplies	434,121	_	_	434,121
TOTAL OPERATING EXPENSES	\$1,650,144	_	_	\$1,650,144
PROFESSIONAL SERVICES	\$5,109,598	\$(505,295)	_	\$4,604,303
Other Charges	183,751	_	_	183,751
Debt Service	_	_	_	_
Interagency Transfers	24,211,969	_	_	24,211,969
TOTAL OTHER CHARGES	\$24,395,720	_	_	\$24,395,720
Acquisitions	_	_	_	_
Major Repairs	_	_	_	_
TOTAL ACQ. & MAJOR REPAIRS	_	_	_	_
TOTAL EXPENDITURES	\$52,487,901	\$(107,580)	\$179,686	\$52,560,007
Classified	186	_	2	188
Unclassified	10	_	_	10
TOTAL AUTHORIZED T.O. POSITIONS	196	_	2	198
TOTAL AUTHORIZED OTHER CHARGES POSITIONS	_	_	_	_
TOTAL NON-T.O. FTE POSITIONS	_	_	_	_

Agency Summary Statement Program Breakout

PROGRAM BREAKOUT

Means of Financing	Requested in this Adjustment Package	2731 Office of the Secretary	2732 Office of Management and Finance
STATE GENERAL FUND (Direct)	_	_	_
STATE GENERAL FUND BY:	_	_	_
INTERAGENCY TRANSFERS	_	_	_
FEES & SELF-GENERATED	_	_	_
STATUTORY DEDICATIONS	179,686	179,686	_
FEDERAL FUNDS	_	_	_
TOTAL MEANS OF FINANCING	\$179,686	\$179,686	_
Salaries	114,059	114,059	_
Other Compensation	_	_	_
Related Benefits	65,627	65,627	_
TOTAL SALARIES	\$179,686	\$179,686	_
Travel	_	_	_
Operating Services	_	_	_
Supplies	_	_	_
TOTAL OPERATING EXPENSES	_	_	_
PROFESSIONAL SERVICES	_	_	_
Other Charges	_	_	_
Debt Service	_	_	_
Interagency Transfers	_	_	_
TOTAL OTHER CHARGES	_	_	_
Acquisitions	_	_	_
Major Repairs	_	_	_
TOTAL ACQ. & MAJOR REPAIRS	_	_	_
TOTAL EXPENDITURES & REQUEST	\$179,686	\$179,686	_
Classified	2	2	_
Unclassified	_	_	-
TOTAL AUTHORIZED T.O. POSITIONS	2	2	_
TOTAL AUTHORIZED OTHER CHARGES POSITIONS	_	_	_
TOTAL NON-T.O. FTE POSITIONS	_	_	_

PROGRAM SUMMARY STATEMENT

2731 - Office of the Secretary

Means of Financing	Existing Operating Budget as of 10/01/2019	FY2020-2021 Requested Continuation Adjustment	FY2020-2021 Requested in this Adjustment Package	FY2020-2021 Requested Realignment
STATE GENERAL FUND (Direct)	_	_	_	_
STATE GENERAL FUND BY:	_	_	_	_
INTERAGENCY TRANSFERS	_	_	_	_
FEES & SELF-GENERATED	_	_	_	_
STATUTORY DEDICATIONS	10,578,986	128,076	179,686	10,886,748
FEDERAL FUNDS	_	_	_	_
TOTAL MEANS OF FINANCING	\$10,578,986	\$128,076	\$179,686	\$10,886,748
Salaries	4,649,114	91,028	114,059	4,854,201
Other Compensation	145,117	_	_	145,117
Related Benefits	2,853,310	37,048	65,627	2,955,985
TOTAL PERSONAL SERVICES	\$7,647,541	\$128,076	\$179,686	\$7,955,303
Travel	72,848	_	_	72,848
Operating Services	175,713	_	_	175,713
Supplies	59,067	_	_	59,067
TOTAL OPERATING EXPENSES	\$307,628	_	_	\$307,628
PROFESSIONAL SERVICES	\$2,492,299	_	_	\$2,492,299
Other Charges	63,751	_	_	63,751
Debt Service	_	_	_	_
Interagency Transfers	67,767	_	_	67,767
TOTAL OTHER CHARGES	\$131,518	_	_	\$131,518
Acquisitions	_	_	_	_
Major Repairs	_	_	_	_
TOTAL ACQ. & MAJOR REPAIRS	_	_	_	_
TOTAL EXPENDITURES	\$10,578,986	\$128,076	\$179,686	\$10,886,748
Classified	60	_	2	62
Unclassified	9	_	_	9
TOTAL AUTHORIZED T.O. POSITIONS	69	_	2	71
TOTAL AUTHORIZED OTHER CHARGES POSITIONS	_	_	_	_
TOTAL NON-T.O. FTE POSITIONS	_	_	_	_

2732 - Office of Management and Finance

Means of Financing	Existing Operating Budget as of 10/01/2019	FY2020-2021 Requested Continuation Adjustment	FY2020-2021 Requested in this Adjustment Package	FY2020-2021 Requested Realignment
STATE GENERAL FUND (Direct)	_	_	_	_
STATE GENERAL FUND BY:	_	_	_	_
INTERAGENCY TRANSFERS	554,215	_	_	554,215
FEES & SELF-GENERATED	26,505	_	_	26,505
STATUTORY DEDICATIONS	41,328,195	(235,656)	_	41,092,539
FEDERAL FUNDS	-	_	_	_
TOTAL MEANS OF FINANCING	\$41,908,915	\$(235,656)	_	\$41,673,259
Salaries	8,357,479	191,641	_	8,549,120
Other Compensation	65,760	_	_	65,760
Related Benefits	5,261,659	77,998	_	5,339,657
TOTAL PERSONAL SERVICES	\$13,684,898	\$269,639	_	\$13,954,537
Travel	89,947	_	_	89,947
Operating Services	877,515	_	_	877,515
Supplies	375,054	_	_	375,054
TOTAL OPERATING EXPENSES	\$1,342,516	_	_	\$1,342,516
PROFESSIONAL SERVICES	\$2,617,299	\$(505,295)	_	\$2,112,004
Other Charges	120,000	_	_	120,000
Debt Service	_	_	_	_
Interagency Transfers	24,144,202	_	_	24,144,202
TOTAL OTHER CHARGES	\$24,264,202	_	_	\$24,264,202
Acquisitions	_	_	_	_
Major Repairs	_	_	_	_
TOTAL ACQ. & MAJOR REPAIRS	_	_	_	_
TOTAL EXPENDITURES	\$41,908,915	\$(235,656)	_	\$41,673,259
Classified	126	_	_	126
Unclassified	1	_	_	1
TOTAL AUTHORIZED T.O. POSITIONS	127	_	_	127
TOTAL AUTHORIZED OTHER CHARGES POSITIONS	_	_	_	_
TOTAL NON-T.O. FTE POSITIONS	_	_	_	_

TECHNICAL AND OTHER ADJUSTMENTS

Form 641 — Agy 273-Transfer 2 T.O from 276-Operations to 273-Secretary

2731 - Office of the Secretary

MEANS OF FINANCING

	Amount
STATE GENERAL FUND (Direct)	_
STATE GENERAL FUND BY:	_
INTERAGENCY TRANSFERS	_
FEES & SELF-GENERATED	_
STATUTORY DEDICATIONS	179,686
FEDERAL FUNDS	_
TOTAL MEANS OF FINANCING	\$179,686

EXPENDITURES

	Amount
Salaries	114,059
Other Compensation	_
Related Benefits	65,627
TOTAL PERSONAL SERVICES	\$179,686
Travel	_
Operating Services	_
Supplies	_
TOTAL OPERATING EXPENSES	_
PROFESSIONAL SERVICES	_
Other Charges	_
Debt Service	_
Interagency Transfers	_
TOTAL OTHER CHARGES	_
Acquisitions	_
Major Repairs	_
TOTAL ACQ. & MAJOR REPAIRS	_
TOTAL EXPENDITURES	\$179,686

AUTHORIZED POSITIONS

	FTE
Classified	2
Unclassified	_
TOTAL AUTHORIZED T.O. FTE POSITIONS	2
TOTAL AUTHORIZED OTHER CHARGES POSITIONS	_
TOTAL NON-T.O. FTE POSITIONS	_

Statutory Dedications

	Amount
Transportation Trust Fund-Regular	179,686
Total:	\$179,686

- 126 -

Question	Narrative Response
Explain the need for this request.	This adjustment is necessary to transfer two (2) Public Information Officer positions from Agency 276 - Operations to Agency 273 - Office of the Secretary. This T.O. transfer allows for greater efficiencies within the program by having these positions transferred to a section where the mission of the section aligns better with the positions' job duties.
Cite performance indicators for the adjustment.	N/A
What would the impact be if this is not funded?	If this position is not transferred, it's mission will not align with the positions' job duties.
Is revenue a fixed amount or can it be adjusted?	TTF Reg revenue is adjustable.
Is the expenditure of these revenues restricted?	No restrictions
Additional information or comments.	



This page has been intentionally left blank

New or Expanded Requests

AGENCY SUMMARY STATEMENT

Total Agency

Means of Financing and Expenditures	Existing Operating Budget as of 10/01/2019	FY2020-2021 Requested Continuation Adjustment	FY2020-2021 Requested in Technical/Other Package	FY2020-2021 Requested New/Expanded	FY2020-2021 Requested Realignment
STATE GENERAL FUND (Direct)	-	_	-	_	_
STATE GENERAL FUND BY:	_	_	_	_	_
INTERAGENCY TRANSFERS	554,215	_	_	_	554,215
FEES & SELF-GENERATED	26,505	_	_	_	26,505
STATUTORY DEDICATIONS	51,907,181	72,106	179,686	_	52,158,973
FEDERAL FUNDS	_	_	_	_	_
TOTAL MEANS OF FINANCING	\$52,487,901	\$72,106	\$179,686	_	\$52,739,693
Salaries	13,006,593	396,728	114,059	_	13,517,380
Other Compensation	210,877	_	_	_	210,877
Related Benefits	8,114,969	180,673	65,627	_	8,361,269
TOTAL PERSONAL SERVICES	\$21,332,439	\$577,401	\$179,686	_	\$22,089,526
Travel	162,795	_	_	_	162,795
Operating Services	1,053,228	_	_	_	1,053,228
Supplies	434,121	_	_	_	434,121
TOTAL OPERATING EXPENSES	\$1,650,144	_	_	_	\$1,650,144
PROFESSIONAL SERVICES	\$5,109,598	\$(505,295)	_	_	\$4,604,303
Other Charges	183,751	_	-	-	183,751
Debt Service	_	_	_	_	_
Interagency Transfers	24,211,969	_	_	_	24,211,969
TOTAL OTHER CHARGES	\$24,395,720	_	_	_	\$24,395,720
Acquisitions	_	_	_	_	_
Major Repairs	_	_	_	_	_
TOTAL ACQ. & MAJOR REPAIRS	_	_	_	_	_
TOTAL EXPENDITURES	\$52,487,901	\$72,106	\$179,686	_	\$52,739,693
Classified	186	_	2	_	188
Unclassified	10	_	_	_	10
TOTAL AUTHORIZED T.O. POSITIONS	196	_	2		198
TOTAL AUTHORIZED OTHER CHARGES POSITIONS	S	_	_	_	_
TOTAL NON-T.O. FTE POSITIONS	_	_	_	<u> </u>	_

Fees and Self-Generated

			FY2020-2021 Requested		
	Existing Operating Budget	FY2020-2021 Requested	in Technical/Other	FY2020-2021 Requested	FY2020-2021 Requested
Description	as of 10/01/2019	Continuation Adjustment	Package	New/Expanded	Realignment
Fees & Self-Generated	26,505	-	_	-	26,505
Total:	\$26,505	_	_	_	\$26,505

Description	Existing Operating Budget as of 10/01/2019	FY2020-2021 Requested Continuation Adjustment	FY2020-2021 Requested in Technical/Other Package	FY2020-2021 Requested New/Expanded	FY2020-2021 Requested Realignment
Transportation Trust Fund-Federal	10,437,622	_	_	_	10,437,622
Transportation Trust Fund-Regular	41,469,559	72,106	179,686	_	41,721,351
Total:	\$51,907,181	\$72,106	\$179,686	_	\$52,158,973

PROGRAM SUMMARY STATEMENT

2731 - Office of the Secretary

Means of Financing and Expenditures	Existing Operating Budget as of 10/01/2019	FY2020-2021 Requested Continuation Adjustment	FY2020-2021 Requested in Technical/Other Package	FY2020-2021 Requested New/Expanded	FY2020-2021 Requested Realignment
STATE GENERAL FUND (Direct)	_	_	_	_	_
STATE GENERAL FUND BY:	_	_	_	_	_
INTERAGENCY TRANSFERS	_	_	_	_	_
FEES & SELF-GENERATED	_	_	_	_	_
STATUTORY DEDICATIONS	10,578,986	307,762	179,686	_	11,066,434
FEDERAL FUNDS	_	_	_	-	_
TOTAL MEANS OF FINANCING	\$10,578,986	\$307,762	\$179,686	_	\$11,066,434
Salaries	4,649,114	205,087	114,059	-	4,740,142
Other Compensation	145,117	_	_	_	145,117
Related Benefits	2,853,310	102,675	65,627	_	3,021,612
TOTAL PERSONAL SERVICES	\$7,647,541	\$307,762	\$179,686	_	\$8,134,989
Travel	72,848	_	_	-	72,848
Operating Services	175,713	_	_	_	175,713
Supplies	59,067	_	_	_	59,067
TOTAL OPERATING EXPENSES	\$307,628	_	_	_	\$307,628
PROFESSIONAL SERVICES	\$2,492,299	_	_	_	\$2,492,299
Other Charges	63,751	_	_	_	63,751
Debt Service	_	_	_	_	_
Interagency Transfers	67,767	_	_	_	67,767
TOTAL OTHER CHARGES	\$131,518	_	_	_	\$131,518
Acquisitions	_	_	_	_	_
Major Repairs	_	_	_	_	_
TOTAL ACQ. & MAJOR REPAIRS	_	_	_	_	_
TOTAL EXPENDITURES	\$10,578,986	\$307,762	\$179,686	-	\$11,066,434
Classified	60	_	2	_	62
Unclassified	9	_	_	_	9
TOTAL AUTHORIZED T.O. POSITIONS	69	_	2	_	71
TOTAL AUTHORIZED OTHER CHARGES POSITIONS	_	_	_	_	_
TOTAL NON-T.O. FTE POSITIONS	_	_	_	_	_

Description	Existing Operating Budget as of 10/01/2019	FY2020-2021 Requested Continuation Adjustment	FY2020-2021 Requested in Technical/Other Package	FY2020-2021 Requested New/Expanded	FY2020-2021 Requested Realignment
Transportation Trust Fund-Federal	2,039,614	_	_	_	2,039,614
Transportation Trust Fund-Regular	8,539,372	307,762	179,686	_	9,026,820
Total:	\$10,578,986	\$307,762	\$179,686	_	\$11,066,434

2732 - Office of Management and Finance

Means of Financing and Expenditures	Existing Operating Budget as of 10/01/2019	FY2020-2021 Requested Continuation Adjustment	FY2020-2021 Requested in Technical/Other Package	FY2020-2021 Requested New/Expanded	FY2020-2021 Requested Realignment
STATE GENERAL FUND (Direct)	_	_	_		_
STATE GENERAL FUND BY:	_	_	_	_	_
INTERAGENCY TRANSFERS	554,215	_	_	_	554,215
FEES & SELF-GENERATED	26,505	_	_	_	26,505
STATUTORY DEDICATIONS	41,328,195	(235,656)	_	-	41,092,539
FEDERAL FUNDS	_	_	_	_	_
TOTAL MEANS OF FINANCING	\$41,908,915	\$(235,656)	_	_	\$41,673,259
Salaries	8,357,479	191,641	_	_	8,549,120
Other Compensation	65,760	_	_	_	65,760
Related Benefits	5,261,659	77,998	_	_	5,339,657
TOTAL PERSONAL SERVICES	\$13,684,898	\$269,639	_	_	\$13,954,537
Travel	89,947	_	_	_	89,947
Operating Services	877,515	_	_	_	877,515
Supplies	375,054	_	_	-	375,054
TOTAL OPERATING EXPENSES	\$1,342,516	_	_	_	\$1,342,516
PROFESSIONAL SERVICES	\$2,617,299	\$(505,295)	_	_	\$2,112,004
Other Charges	120,000	_	-	-	120,000
Debt Service	_	_	_	_	_
Interagency Transfers	24,144,202	_	_	_	24,144,202
TOTAL OTHER CHARGES	\$24,264,202	_	_	_	\$24,264,202
Acquisitions	-	_	-	-	_
Major Repairs	_	_	_	_	_
TOTAL ACQ. & MAJOR REPAIRS	_	_	_	_	_
TOTAL EXPENDITURES	\$41,908,915	\$(235,656)	_	_	\$41,673,259
Classified	126	_	_	_	126
Unclassified	1	_	_	_	1
TOTAL AUTHORIZED T.O. POSITIONS	127	_	_		127
TOTAL AUTHORIZED OTHER CHARGES POSITIONS	<u> </u>	_	_	_	_
TOTAL NON-T.O. FTE POSITIONS		_	_		_

Fees and Self-Generated

			FY2020-2021 Requested		
	Existing Operating Budget	FY2020-2021 Requested	in Technical/Other	FY2020-2021 Requested	FY2020-2021 Requested
Description	as of 10/01/2019	Continuation Adjustment	Package	New/Expanded	Realignment
Fees & Self-Generated	26,505	-	-	-	26,505
Total:	\$26,505	_	_	_	\$26,505

Description	Existing Operating Budget as of 10/01/2019	FY2020-2021 Requested Continuation Adjustment	FY2020-2021 Requested in Technical/Other Package	FY2020-2021 Requested New/Expanded	FY2020-2021 Requested Realignment
Transportation Trust Fund-Federal	8,398,008	_	-	-	8,398,008
Transportation Trust Fund-Regular	32,930,187	(235,656)	_	_	32,694,531
Total:	\$41,328,195	\$(235,656)	_	_	\$41,092,539



This page has been intentionally left blank

Total Request Summary

AGENCY SUMMARY STATEMENT

Total Agency

Means of Financing

Description	FY2018-2019 Actuals	Existing Operating Budget as of 10/01/2019	FY2020-2021 Requested Continuation Adjustments	FY2020-2021 Requested in Technical/Other Adjustments	FY2020-2021 Requested New or Expanded Adjustments	FY2020-2021 Total Request	Over/Under EOB
STATE GENERAL FUND (Direct)	_	_	_	<u> </u>	_	_	_
STATE GENERAL FUND BY:	_	_	_	_	_	_	_
INTERAGENCY TRANSFERS	516,079	554,215	_	_	_	554,215	_
FEES & SELF-GENERATED	5,249	26,505	_	_	_	26,505	_
STATUTORY DEDICATIONS	43,385,604	51,907,181	(107,580)	179,686	_	51,979,287	72,106
FEDERAL FUNDS	_	_	_	_	_	_	_
TOTAL MEANS OF FINANCING	\$43,906,931	\$52,487,901	\$(107,580)	\$179,686	_	\$52,560,007	\$72,106

Fees and Self-Generated

Description	FY2018-2019 Actuals	Existing Operating Budget as of 10/01/2019	FY2020-2021 Requested Continuation Adjustments	FY2020-2021 Requested in Technical/Other Adjustments	FY2020-2021 Requested New or Expanded Adjustments	FY2020-2021 Total Request	Over/Under EOB
Fees & Self-Generated	5,249	26,505	_	_	_	26,505	_
Total:	\$5,249	\$26,505		_	_	\$26,505	_

Description	FY2018-2019 Actuals	Existing Operating Budget as of 10/01/2019	FY2020-2021 Requested Continuation Adjustments	FY2020-2021 Requested in Technical/Other Adjustments	FY2020-2021 Requested New or Expanded Adjustments	FY2020-2021 Total Request	Over/Under EOB
Transportation Trust Fund- Federal	5,061,407	10,437,622	_	_	_	10,437,622	_
Transportation Trust Fund- Regular	38,324,197	41,469,559	(107,580)	179,686	_	41,541,665	72,106
Total:	\$43,385,604	\$51,907,181	\$(107,580)	\$179,686	_	\$51,979,287	\$72,106

Expenditures and Positions

Description	FY2018-2019 Actuals	Existing Operating Budget as of 10/01/2019	FY2020-2021 Requested Continuation Adjustments	FY2020-2021 Requested in Technical/Other Adjustments	FY2020-2021 Requested New or Expanded Adjustments	FY2020-2021 Total Request	Over/Under EOB
Salaries	12,513,593	13,006,593	282,669	114,059	_	13,403,321	396,728
Other Compensation	242,099	210,877	_	_	_	210,877	_
Related Benefits	7,707,691	8,114,969	115,046	65,627	_	8,295,642	180,673
TOTAL PERSONAL SERVICES	\$20,463,383	\$21,332,439	\$397,715	\$179,686	_	\$21,909,840	\$577,401
Travel	145,853	162,795	<u>—</u>	_	_	162,795	_
Operating Services	621,334	1,053,228	_	_	_	1,053,228	_
Supplies	244,704	434,121	<u> </u>	_	_	434,121	_
TOTAL OPERATING EXPENSES	\$1,011,892	\$1,650,144	_	_	_	\$1,650,144	_
PROFESSIONAL SERVICES	\$1,764,387	\$5,109,598	\$(505,295)	_	_	\$4,604,303	\$(505,295)
Other Charges	99,047	183,751	_	_	_	183,751	_
Debt Service	_	_	_	_	_	_	_
Interagency Transfers	20,568,223	24,211,969	_	_	_	24,211,969	_
TOTAL OTHER CHARGES	\$20,667,270	\$24,395,720	_	_	_	\$24,395,720	_
Acquisitions	_	_	_	_	_	_	_
Major Repairs	_	_	_	_	_	_	_
TOTAL ACQ. & MAJOR REPAIRS	_	_	_	_	_	_	_
TOTAL EXPENDITURES	\$43,906,931	\$52,487,901	\$(107,580)	\$179,686	_	\$52,560,007	\$72,106
Classified	186	186	<u> </u>	2	_	188	2
Unclassified	10	10	_	_	_	10	_
TOTAL AUTHORIZED T.O. POSITIONS	196	196	_	2	_	198	2
TOTAL AUTHORIZED OTHER CHARGES POSITIONS	_	_	_	_	_	_	_
TOTAL NON-T.O. FTE POSITIONS	_	_	_	_	_	_	_

PROGRAM SUMMARY STATEMENT

2731 - Office of the Secretary

Means of Financing

Description	FY2018-2019 Actuals	Existing Operating Budget as of 10/01/2019	FY2020-2021 Requested Continuation Adjustments	FY2020-2021 Requested in Technical/Other Adjustments	FY2020-2021 Requested New or Expanded Adjustments	FY2020-2021 Total Request	Over/Under EOB
STATE GENERAL FUND (Direct)	_	_	_	_	_	_	_
STATE GENERAL FUND BY:	_	_	_	_	_	_	_
INTERAGENCY TRANSFERS	_	_	_	_	_	_	_
FEES & SELF-GENERATED	_	_	_	_	_	_	_
STATUTORY DEDICATIONS	8,068,622	10,578,986	128,076	179,686	_	10,886,748	307,762
FEDERAL FUNDS	_	_	_	_	_	_	_
TOTAL MEANS OF FINANCING	\$8,068,622	\$10,578,986	\$128,076	\$179,686	_	\$10,886,748	\$307,762

Description	FY2018-2019 Actuals	Existing Operating Budget as of 10/01/2019	FY2020-2021 Requested Continuation Adjustments	FY2020-2021 Requested in Technical/Other Adjustments	FY2020-2021 Requested New or Expanded Adjustments	FY2020-2021 Total Request	Over/Under EOB
Transportation Trust Fund- Federal	775,789	2,039,614	_	_	_	2,039,614	_
Transportation Trust Fund- Regular	7,292,833	8,539,372	128,076	179,686	_	8,847,134	307,762
Total:	\$8,068,622	\$10,578,986	\$128,076	\$179,686	_	\$10,886,748	\$307,762

Expenditures and Positions

Description	FY2018-2019 Actuals	Existing Operating Budget as of 10/01/2019	FY2020-2021 Requested Continuation Adjustments	FY2020-2021 Requested in Technical/Other Adjustments	FY2020-2021 Requested New or Expanded Adjustments	FY2020-2021 Total Request	Over/Under EOB
Salaries	4,415,426	4,649,114	91,028	114,059		4,854,201	205,087
Other Compensation	108,964	145,117	_	_	_	145,117	_
Related Benefits	2,691,901	2,853,310	37,048	65,627	_	2,955,985	102,675
TOTAL PERSONAL SERVICES	\$7,216,291	\$7,647,541	\$128,076	\$179,686	_	\$7,955,303	\$307,762
Travel	62,557	72,848	_	_	_	72,848	_
Operating Services	120,673	175,713	_	_	_	175,713	_
Supplies	63,112	59,067	_	_	_	59,067	_
TOTAL OPERATING EXPENSES	\$246,343	\$307,628	_	_	_	\$307,628	_
PROFESSIONAL SERVICES	\$526,619	\$2,492,299	_	_	_	\$2,492,299	_
Other Charges	2,413	63,751	_	_	_	63,751	_
Debt Service	_	_	_	_	_	_	_
Interagency Transfers	76,956	67,767	_	_	_	67,767	_
TOTAL OTHER CHARGES	\$79,369	\$131,518	_	_	_	\$131,518	_
Acquisitions			_	_	_	_	_
Major Repairs	_	_	_	_	_	_	_
TOTAL ACQ. & MAJOR REPAIRS	_	_	_	_	_	_	_
TOTAL EXPENDITURES	\$8,068,622	\$10,578,986	\$128,076	\$179,686	_	\$10,886,748	\$307,762
Classified	60	60	_	2	_	62	2
Unclassified	9	9	_	_	_	9	_
TOTAL AUTHORIZED T.O. POSITIONS	69	69	_	2	_	71	2
TOTAL AUTHORIZED OTHER CHARGES POSITIONS	_	_	_	_	_	-	_
TOTAL NON-T.O. FTE POSITIONS	_	_	_	_	_	_	_

2732 - Office of Management and Finance

Means of Financing

Description	FY2018-2019 Actuals	Existing Operating Budget as of 10/01/2019	FY2020-2021 Requested Continuation Adjustments	FY2020-2021 Requested in Technical/Other Adjustments	FY2020-2021 Requested New or Expanded Adjustments	FY2020-2021 Total Request	Over/Under EOB
STATE GENERAL FUND (Direct)	_	_	_	_	_	_	—
STATE GENERAL FUND BY:	_	_	_	_	_	_	_
INTERAGENCY TRANSFERS	516,079	554,215	_	_	_	554,215	_
FEES & SELF-GENERATED	5,249	26,505	_	_	_	26,505	_
STATUTORY DEDICATIONS	35,316,982	41,328,195	(235,656)	_	_	41,092,539	(235,656)
FEDERAL FUNDS	_	_	_	_	_	_	_
TOTAL MEANS OF FINANCING	\$35,838,310	\$41,908,915	\$(235,656)	_	_	\$41,673,259	\$(235,656)

- 144 -

Fees and Self-Generated

Description	FY2018-2019 Actuals	Existing Operating Budget as of 10/01/2019	FY2020-2021 Requested Continuation Adjustments	FY2020-2021 Requested in Technical/Other Adjustments	FY2020-2021 Requested New or Expanded Adjustments	FY2020-2021 Total Request	Over/Under EOB
Fees & Self-Generated	5,249	26,505	_	_	_	26,505	_
Total:	\$5,249	\$26,505	_	_	_	\$26,505	_

Statutory Dedications

Description	FY2018-2019 Actuals	Existing Operating Budget as of 10/01/2019	FY2020-2021 Requested Continuation Adjustments	FY2020-2021 Requested in Technical/Other Adjustments	FY2020-2021 Requested New or Expanded Adjustments	FY2020-2021 Total Request	Over/Under EOB
Transportation Trust Fund- Federal	4,285,618	8,398,008	_	_	_	8,398,008	_
Transportation Trust Fund- Regular	31,031,364	32,930,187	(235,656)	_	_	32,694,531	(235,656)
Total:	\$35,316,982	\$41,328,195	\$(235,656)	_	_	\$41,092,539	\$(235,656)

- 145 -

Expenditures and Positions

Description	FY2018-2019 Actuals	Existing Operating Budget as of 10/01/2019	FY2020-2021 Requested Continuation Adjustments	FY2020-2021 Requested in Technical/Other Adjustments	FY2020-2021 Requested New or Expanded Adjustments	FY2020-2021 Total Request	Over/Under EOB
Salaries	8,098,167	8,357,479	191,641	_	_	8,549,120	191,641
Other Compensation	133,135	65,760	_	_	_	65,760	_
Related Benefits	5,015,789	5,261,659	77,998	_	_	5,339,657	77,998
TOTAL PERSONAL SERVICES	\$13,247,091	\$13,684,898	\$269,639	_	_	\$13,954,537	\$269,639
Travel	83,296	89,947	_	_	_	89,947	_
Operating Services	500,661	877,515	_	_	_	877,515	_
Supplies	181,592	375,054	_	_	_	375,054	_
TOTAL OPERATING EXPENSES	\$765,549	\$1,342,516	_	_	_	\$1,342,516	_
PROFESSIONAL SERVICES	\$1,237,768	\$2,617,299	\$(505,295)	_	_	\$2,112,004	\$(505,295)
Other Charges	96,634	120,000	_	_	_	120,000	_
Debt Service	_	_	_	_	_	_	_
Interagency Transfers	20,491,267	24,144,202	_	_	_	24,144,202	_
TOTAL OTHER CHARGES	\$20,587,901	\$24,264,202	_	_	_	\$24,264,202	_
Acquisitions	_	_	_	_	_	_	_
Major Repairs	_	_	_	_	_	_	_
TOTAL ACQ. & MAJOR REPAIRS	_	_	_	_	_	_	_
TOTAL EXPENDITURES	\$35,838,310	\$41,908,915	\$(235,656)	_	_	\$41,673,259	\$(235,656)
Classified	126	126	_	_	_	126	_
Unclassified	1	1	_	_	_	1	_
TOTAL AUTHORIZED T.O. POSITIONS	127	127	_	_	_	127	_
TOTAL AUTHORIZED OTHER CHARGES POSITIONS	_	_	_	_	_	_	_
TOTAL NON-T.O. FTE POSITIONS	_	_	_	_	_	_	_

Addenda



This page has been intentionally left blank

